



## Presented at the event:

**Innovations in Citizen Security in Ecuador** 

Friday, January 30, 2015 9:00am-10:30am Woodrow Wilson Center 5th Floor Conference Room

# Accountability 2014, 8 years of the Citizens' Revolution







## TO DEFEND THE INTERESTS OF OUR CITIZENS



WE HAVE LEFT THE CONCEPT OF REPRESSION BEHIND AND HAVE STARTED WORKING

WITH THE CITITZENS

The new vision of CITIZEN SAFETY places human beings

AT THE CENTER

**CONCEPTS AND PRACTICES** 

**OF SAFETY** 




CAPITAL



**HUMAN BEING** 



















## TODAY ECUADORIAN FAMILIES ARE SAFER



with state-of-the-art
TECHNOLOGY



### **SERVICES**



- Safety Buttons
- Reception of allegations
- Mobilization guides
- House-watch service
- Custody in transportation of valuables
- Calls integrated to the ECU-911 System



**INVESTIMENT** 

USD 158,069,947.72



Support to motorized patrolling (GOM)

Vehicle safety control

Satellite monitoring operation control

Video surveillance

Immediate response teams

(Judicial Police)

Department for domestic violence

Attention to children and adolescents

Technical ocular inspection

Situational criminal analysis

Urban: vehicle safety control

Roads: citizen safety when

on roads

Road safety education: training for citizen organizations

Citizen safety on roads,
Temporary safeguarding
units, Public prosecution,
Defensoria (ombuds),
District command,
Operations, Logistics,
Community police.







"Hi, this is your guide for Citizen safety, Citizen solidarity"



"A project that started because all of us, citizens and Community Police, want to work for security in Ecuador"











in the National Police, fases, selection processes and recruiting

2013 In 3 processes

Applicants

• 4.537 Entered

• 65,*7*50

On-line application •

Document reception •

Psychological tests .

Academic tests •

Medical evaluation •

Physical tests •

Reliability tests •

Document Security analysis •

School enrolment •

2014

• 24,941

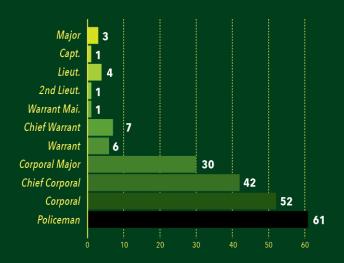
Applicants

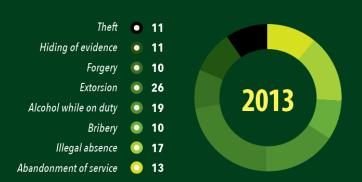
· 2,000

Total applicants 90,691

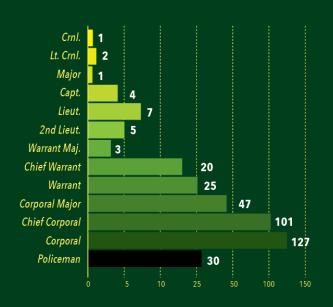












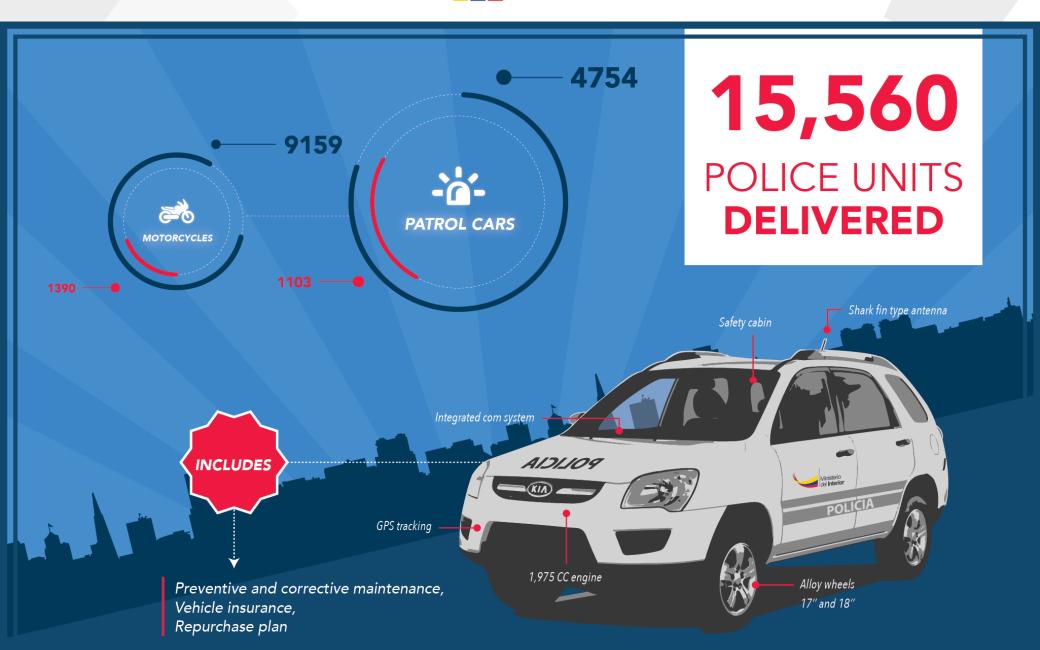




















David is a **web app** which allows to store and represent info in a statistical format, graphic or referential, in real time.



The modules are developed to **analyze** and **interpret** crime information.



Data evaluation allows to **generate police interventions** and public security policies in the country.

#### **ADVANTAGES**

Unique database

Information in real time

Compability with mobile systems

On-line data validation

Timely information (commanding offices, directorates, etc.)

Personnel time optimization

Operative





StatisticsTop 20 crimes

Top statistics • **20 - Place** 

CMI Statistics



Statistical graph • **Prosecution** 

• Crime **Theme** map

David statistical **graph** 

Comparative CMI graph





## LIVING WITHOUT FEAR

A SPACE FOR IDEAS AND SOLUTIONS ON CITIZEN SAFETY AND JUSTICE, IN LATIN AMERICA AND THE CARIBBEAN An information system was developed in Ecuador, which allows the gathering of information on complaints, in real time and in a reliable manner, quickly presenting it in statistical and visual reports.

It allows to identify areas of higher crime concentration.

Ecuadorian Police has Crime Information Analysis Departments, at central level and throughtout the country.

Work carried out with the Ministry of the Interior has provided for the leadership of the institutions which use the analytical information represented in graphs, which is produced by the system.

It takes only 5 minutes for Ecuador to generate a complete, geo-referenced statistical report of complaints, in real time. The same take months for other countries.







CARRIED OUT WITH MINISTRY OF THE INTERIOR HUMAN RESOURCES





RECORDING SYSTEM FOR INTENDANCIES AND COMMISSIONER OFFICE OPS

ON-LINE CONSULTING SYSTEM FOR CRIMINAL RECORDS

REGISTRATION SYSTEM FOR THE MOST-WANTED

MANAGEMENT SYSTEM FOR COMMUNITY POLICE UNITS

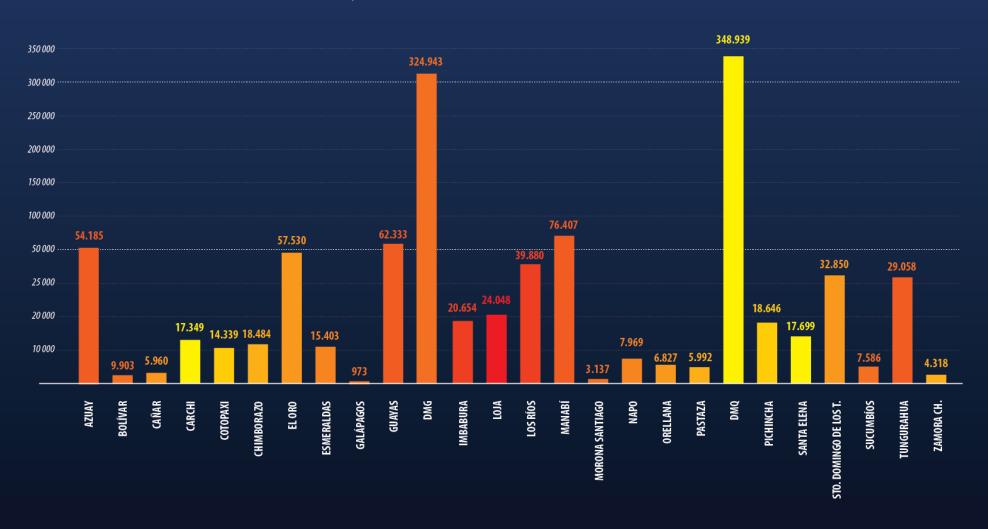
SYSTEMS, MOST OF WHICH ALLOW TO REGISTER OPERATION INFORMATION FOR FURTHER ANALYSIS AT NATIONAL LEVEL OR DISAGGREGATED BY TERRITORY, AS NEEDED, SO AS TO OPTIMIZE MANAGEMENT OF RESOURCES OF THE DIFFERENT AREAS OF THE INSTITUTION.







## 1,225,412 SAFETY BUTTONS DELIVERED AT NATIONAL LEVEL













### **GLOBAL POSITIONING SYSTEM**



EXAMPLE OF DISTRICT PATROLLING
LA DELICIA AREA 9 YEARS 2014

Street, Total Control of the Control			
	PATROLLING		
<b>10</b>	Hours Daily average	Miles Daily average	
First quarter	6.44	45.84	
Last quarter	13.20	75.06	
Increase	104.97	39.61	





NATIONAL	FREQUENCY		VARIATION	
INDICATOR	Jan – Dec 2013	Jan – Dec 2014	Percentage	Absolute
HOMICIDES/MURDERS	1,723	1,303	-24%	-420
THEFTS TO PEOPLE	35,360	34,378	-3%	-982
HOUSE THEFTS	20,021	18,700	-7%	-1,321
STORE THEFTS	4,927	4,440	-10%	-487
CAR THEFTS	7,503	6,937	-8%	-566
MOTORBYKE THEFTS	6,167	5,739	-7%	-428
TOTAL	85,866	81,660	-5%	-4,206

#### **CRIME DECREASE AT NATIONAL LEVEL**

REDUCTION OF HOMICIDES -24%

REDUCTION OF THEFTS TO PEOPLE -3%

REDUCTION OF HOUSE THEFTS -7%

**REDUCTION OF STORE THEFTS -10%** 

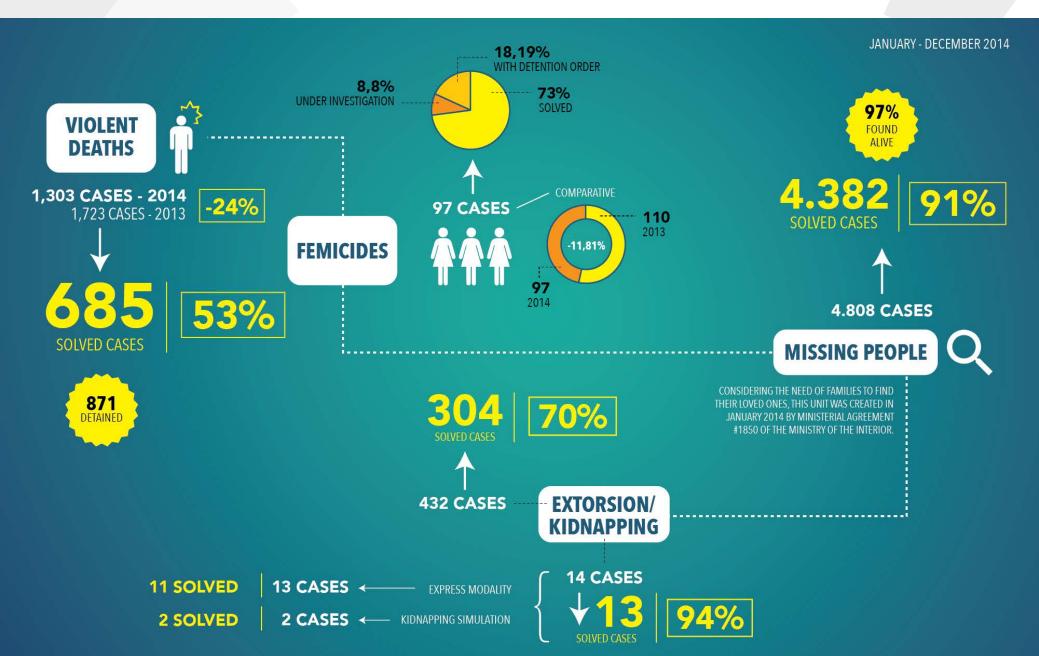
**REDUCTION OF CAR THEFTS -8%** 

REDUCTION OF MOTORBYKE THEFTS -7%

REDUCTION OF CAR ACCESORY THEFTS 0%

TOTAL REDUCTION OF MOST FREQUENT CRIMES FROM JAN TO NOV AT NATIONAL LEVEL IS 5%



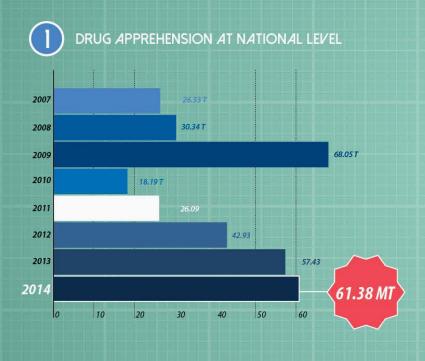




## COUNTER-NARCOTICS

**PRODUCTIVITY 2007 - 2014** 





DOSES: 18,700,000 DOSES

MALUE: \$13,295,308,000





# eslación - VIII

#### **EVIDENCE**

OBJECTS	QUANTITY
AMERICAN DOLARS	\$31,581
FIREGUNS	34
HEAVY TRANSP-TRUCKS	10
APPREHENDED DRUG	4.2 MT
LIGHT WEIGHT VEHICLES	50
AIRCRAFTS	
POLICE UNIFORMS	4
GPS INHIBITOR	1
MODEM	1

24
DISMANTLED
ORGANIZATIONS

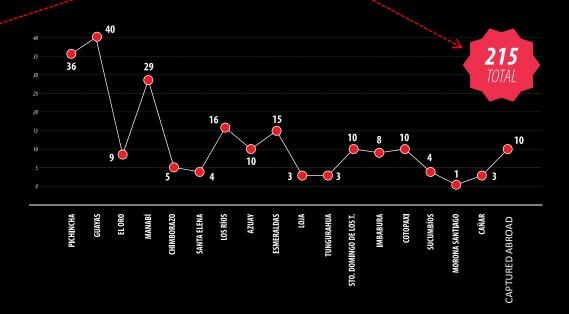
139 DETAINEES

**GOAL: 100 ESLABON OPERATIONS** 

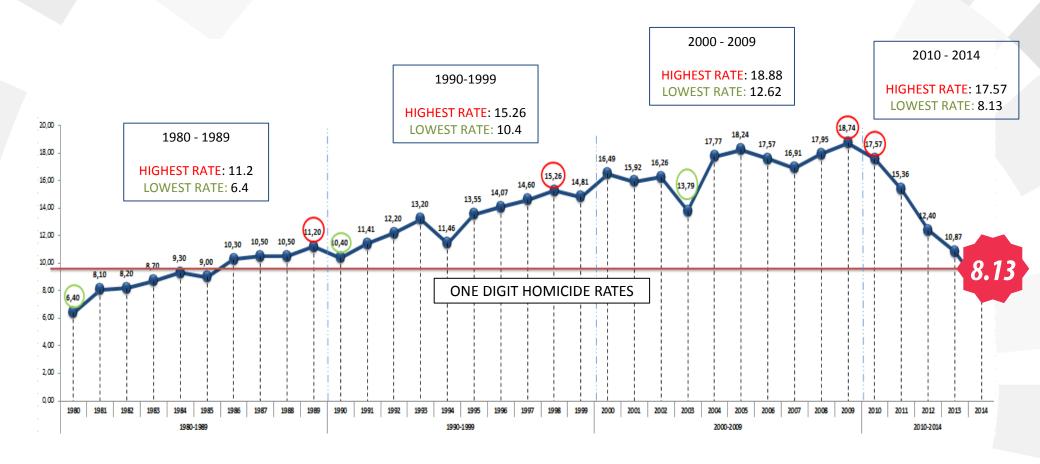


SUMMARY OF RESULTS		
PROVINCE	DETAINEES	
Pichincha	3	
Guayas	7	
Manabí	5	
Azuay	1	
Los Ríos	2	
Imbabura	1	
Tungurahua	1	
Esmeraldas	2	
Cañar	1	
Sucumbíos	1	
Orellana	1	
Captured abroad	7	
Recaptured	1	
TOTAL	<i>33</i>	

RESUMEN DE RESULTADOS			
YEAR	NATIONAL	PROVINCIAL	TOTAL
2011	12	22	34
2012	12	96	108
2013	7	40	47
2014	2	<i>57</i>	59
TOTAL	33	215	248













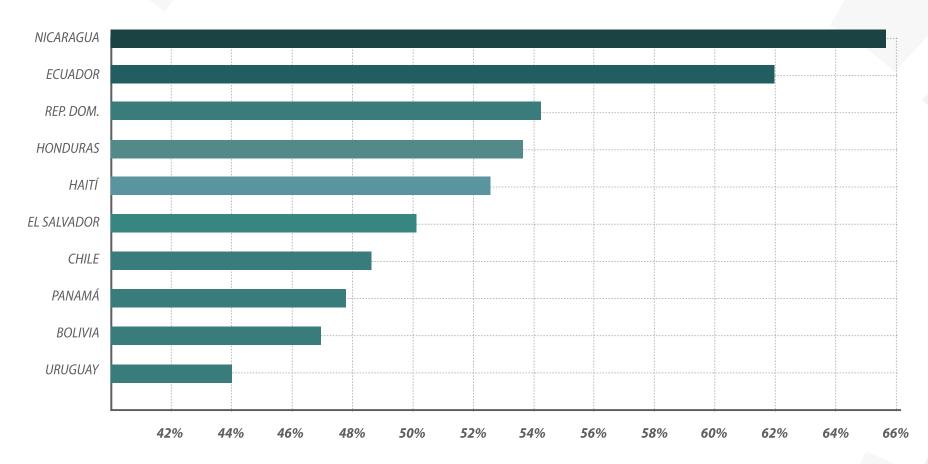
"...Ecuador is among the countries in Latin America with the **highest trust rate** in its Security System. Current Ecuadorian indicators of thefts, safety perception and trust in the **police have improved considerably since year 2009**...".

	2009	2013	DIFFERENCE
Nicaragua	58	67	+9
Panamá	60	67	+7
Chile	59	66	+7
Ecuador	49	63	+14
Uruguay	59	62	+3
Jamaica	Na	61	Na
Colombia	58	60	+2
Costa Rica	57	60	+3
Trinidad & Tobago	Na	60	Na
El Salvador	63	59	-4
México	53	59	+6





### 10 governments with highest approval of security management in America



Source: Infobae with data from "Barometro de las Americas" of Lapop (2014)



