Public Opinion and Foreign Policy: Findings from the 2012 Edition of Mexico, the Americas, and the World



David Crow, Director México, las Américas y el Mundo david.crow@cide.edu

Prepared for presentation at the Woodrow Wilson International Center for Scholars October 18, 2013



10 Years of Mexico, the Americas, and the World

- Biannual since 2004
- Data and reports FREE!!!!!!

http://www.mexicoyelmundo.cide.edu

- Public (N=2,400)
- Leaders (N=500)

→ 5 sectors: 1) business, 2) elected politicians, 3) appointed government officials, 3) civil society (unions, NGOs), 5) opinion leaders (journalists, academics)

- Regionally representative (North, Center, South)



Questionnaire: Thematic Overview

- I. Interest in International Affairs
- II. Contact / Migration
- III. International Security
- IV. Identity
- V. Political Knowledge
- VI. Mexico's Foreign Policy / Role in the World
- VII. International System ("Rules of the Game")
- VIII. Relations with Latin America
- IX. Relations with U.S.
- X. Other Regions
- XI. Political Culture
- XII. Sociodemographic

http://mexicoyelmundo.cide.edu



- Over 100 survey experiments
- Split samples
- Question stem (e.g., skilled vs. unskilled immigrants, advantages vs. disadvantages on liberalization)
- Scale experiments (e.g., 4-pt. vs. 7-pt., different categories for Likert-type items)
- Topics include identity, regional integration preferences, attitudes toward immigration/emigration, foreign policy preferences, etc.

http://mexicoyelmundo.cide.edu



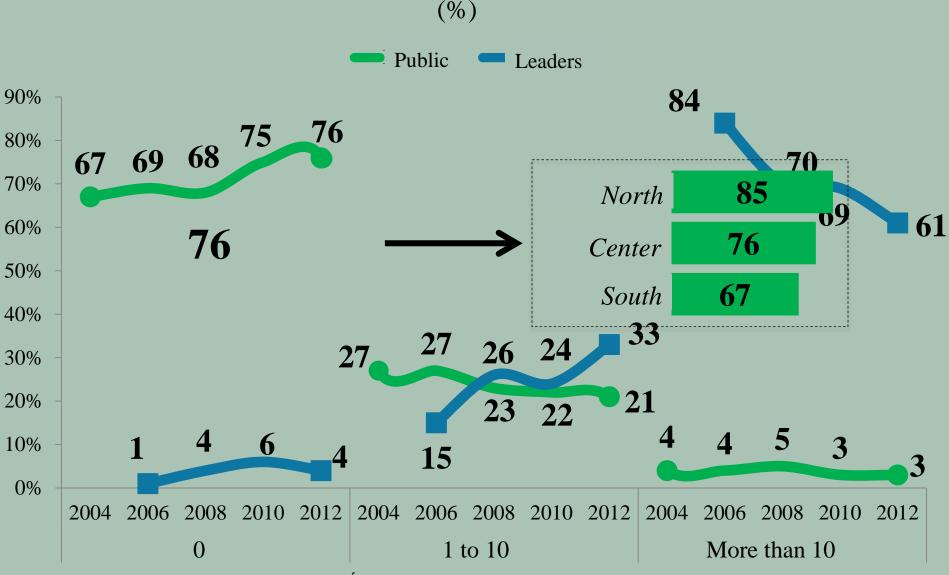


1. GENERAL ATTITUDES INTEREST, CONTACT, FOREIGN POLICY PRIORITIES

Report on 5th edition of Mexico, the Americas and the World 2012/2013 http://mexicoyelmundo.cide.edu

International Contact / **Trips Abroad**

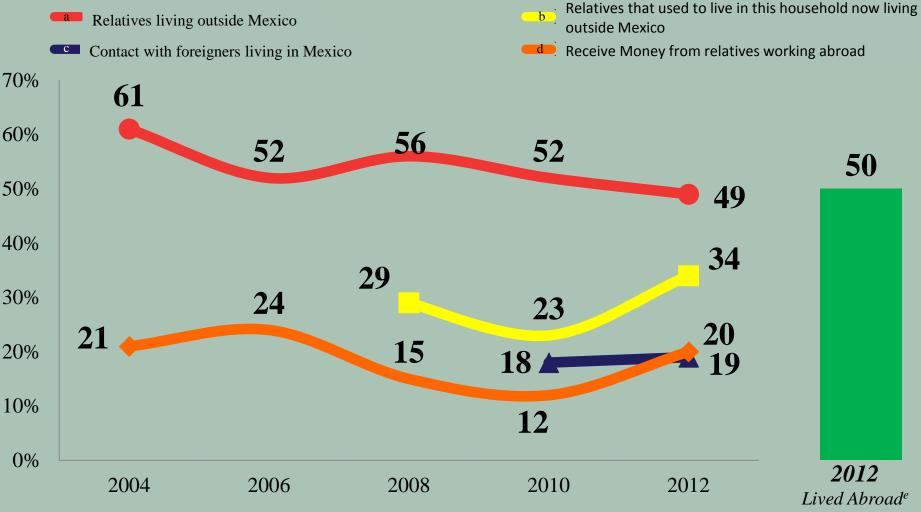
Could you tell me how many times you have traveled outside Mexico, approximately?



The percentages of those who responded "Don't know" and "No answer" are not included.

International Contact via Migration*

(% of people that responded "yes")



* Questions

a. Do you have any relatives living outside Mexico?

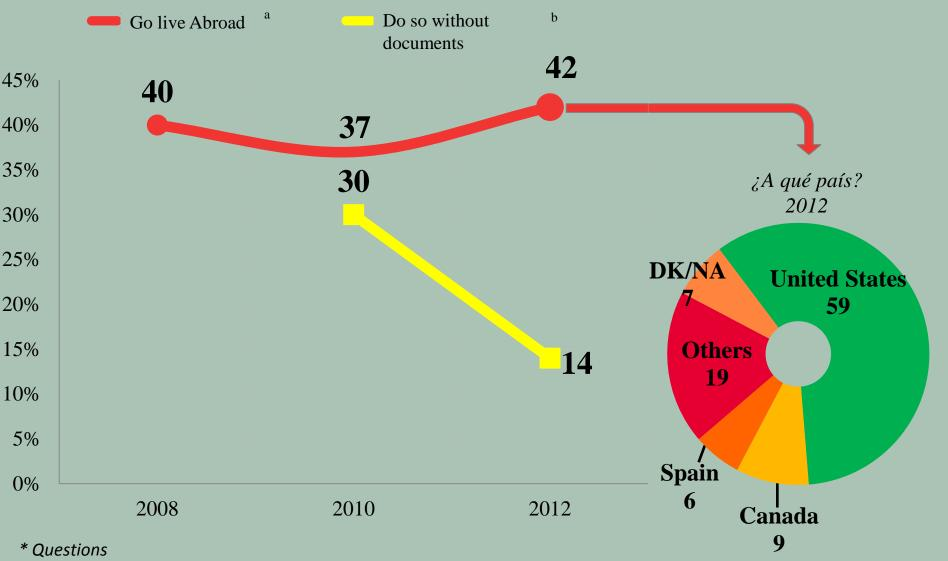
b. Do you have relatives that used to live in this household and now live outside Mexico?

c. Do you have contact with foreigners living in Mexico?

d. Do you or your family receive Money from relatives working abroad?

Intent to Emigrate*

(% of people who responded "yes")



a. If you could, would you go to live outside Mexico?

b. Would you be willing to go live to another country without documents?

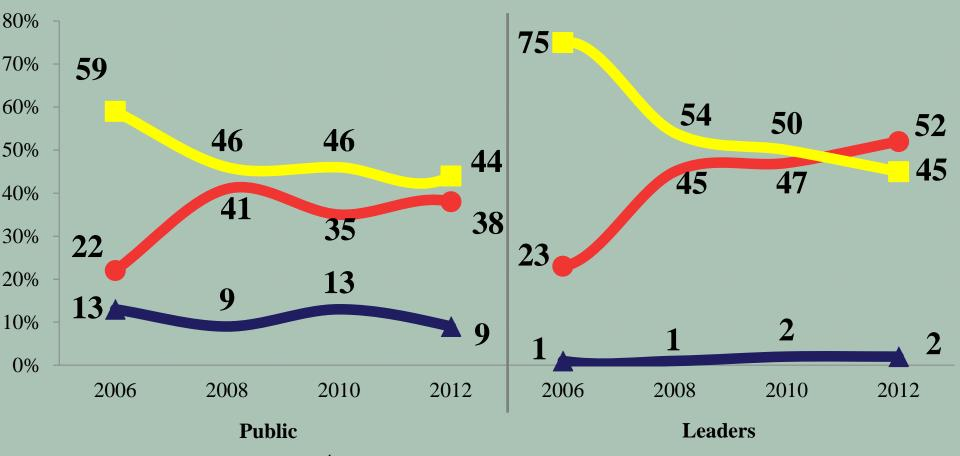
International Threats

(% of "Very serious threat") Drug Trafficking & Organized Crime Global Warming Scarcity and High Cost of Food Natural Disasters Nuclear Weapons Global Economic Crisis *Epidemics (Aids, Aviar Influenza)* Human Rights Violations in the World **71** International Terrorism Gap between Rich and Poor Countries Border and Territorial Conflicts Increase of Military Spending **Rich Countries Immigration Controls** Undocumented Migration into Mexico Development of China as a World Power

Lack of Regional Leadership in Latin America

Which of the following statements is closest to what you think about Mexico's role in Latin America?

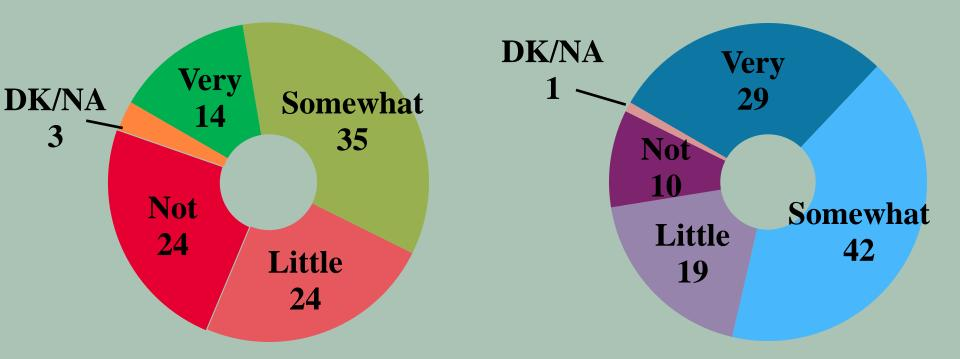
- Mexico should seek to be a leader in the region
 - Mexico should participate along with other countries without trying to be a leader
- Mexico should stay out of most efforts of Latin American countries



Cooperation with Central America

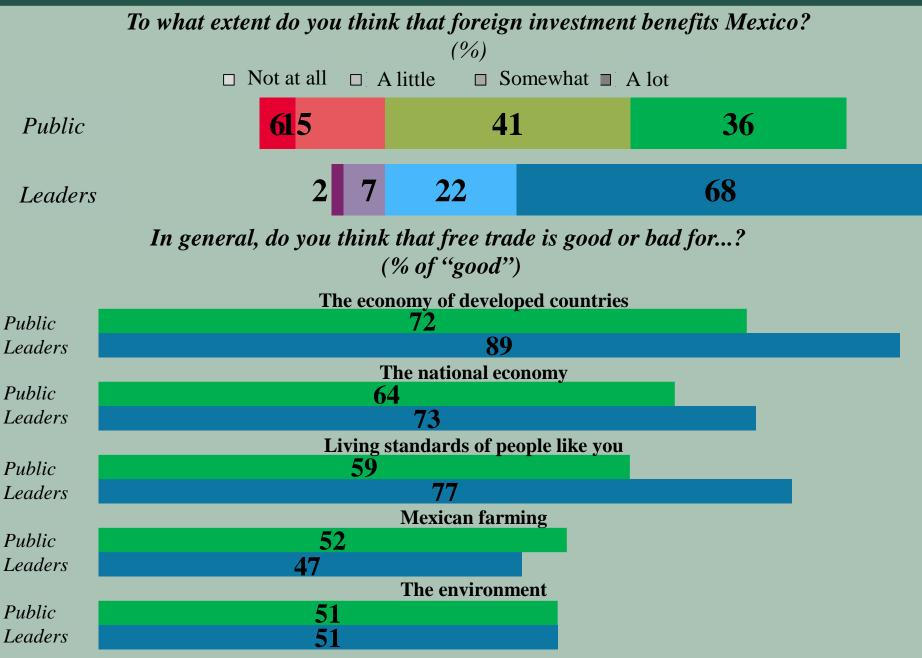
Taking into account the economic situation of our country, how much do you think Mexico should support with financial resources the development of the economies of the Central American countries?





2. MEXICAN'S "LIBERAL" ORIENTATION TOWARDS INTERNATIONAL ECONOMIC AGENDA ...AND ITS LIMITS

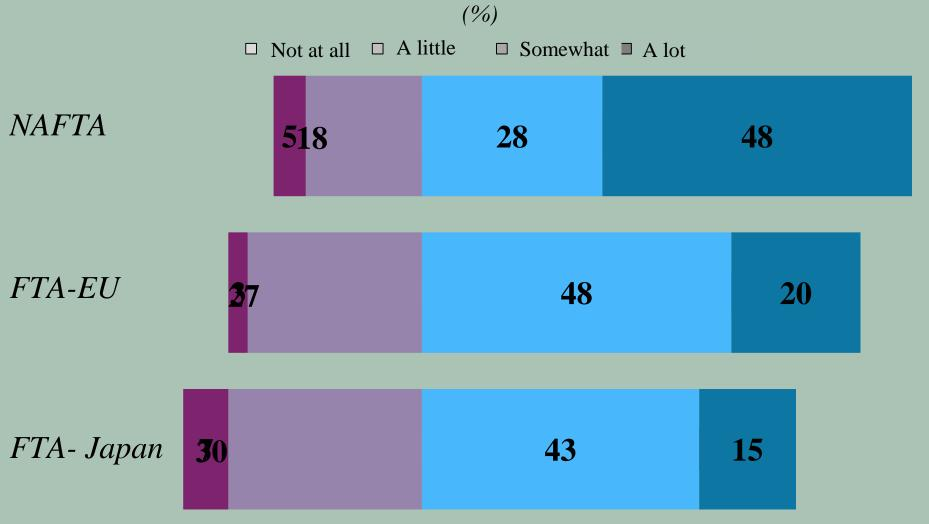
Approval of FDI and Free Trade



Does not include the percentages of "Depends", "Don't know" and "No answer".

Evaluation of Free Trade Agreements

In your opinion, how much has Mexico benefited from the following economic agreements?Leaders



Preference for a "North American Model of Integration"

How much do you agree or disagree with the following actions being taken to favor Latin American integration?

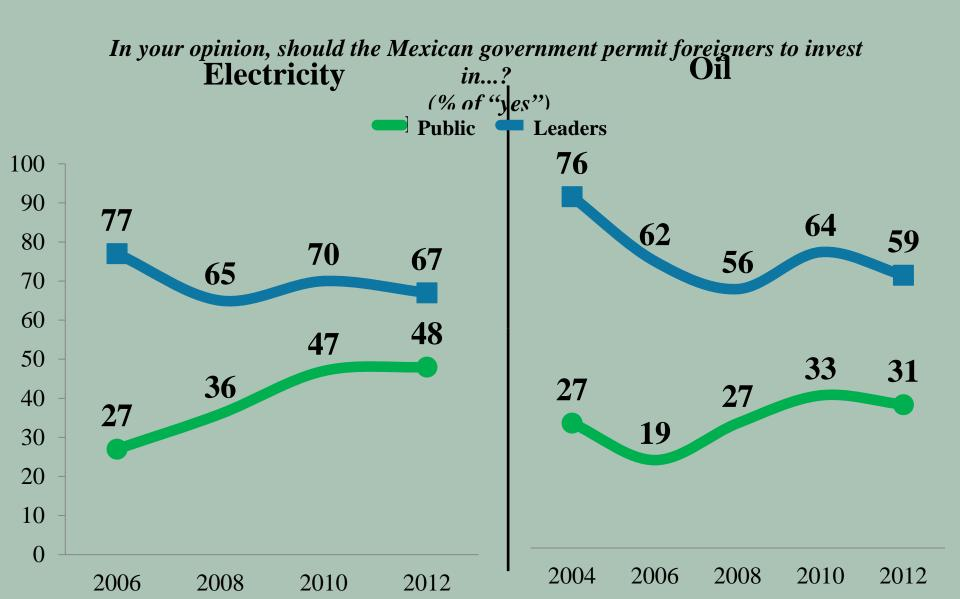
(% of "strongly agree" and "somewhat agree")

Public Leaders

79 *Construir caminos y* puentes que conecten 94 77 Permitir libre circulación de inversiones **90** 75 *Permitir libre flujo de* bienes y servicios 91 **58** Crear parlamento o congreso latinoamericano 57 56 *Tener política exterior* común 67 **48** Crear moneda común latinoamericana 33 **45** *Formar ejército* latinoamericano 20 **45** Permitir libre movimiento de personas

Does not include the percentages of "Strongly disagree", "Somewhat disagree", "Don't know" and "No answer".

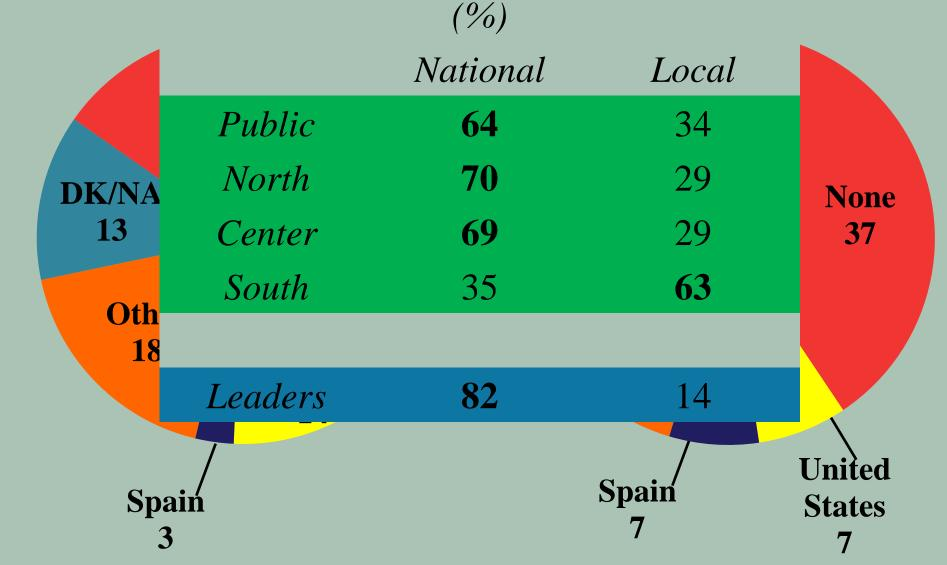
But...Foreign Investment is NOT WELCOME in the energy sector



3. MEXICAN NATIONALISM AND IDENTITY TINTED BY PRAGMATISM

Adherence to National Identity

What do you most closely identify with...?



Cultural Openess to Foreign Ideas and Customs Reaching its Peak

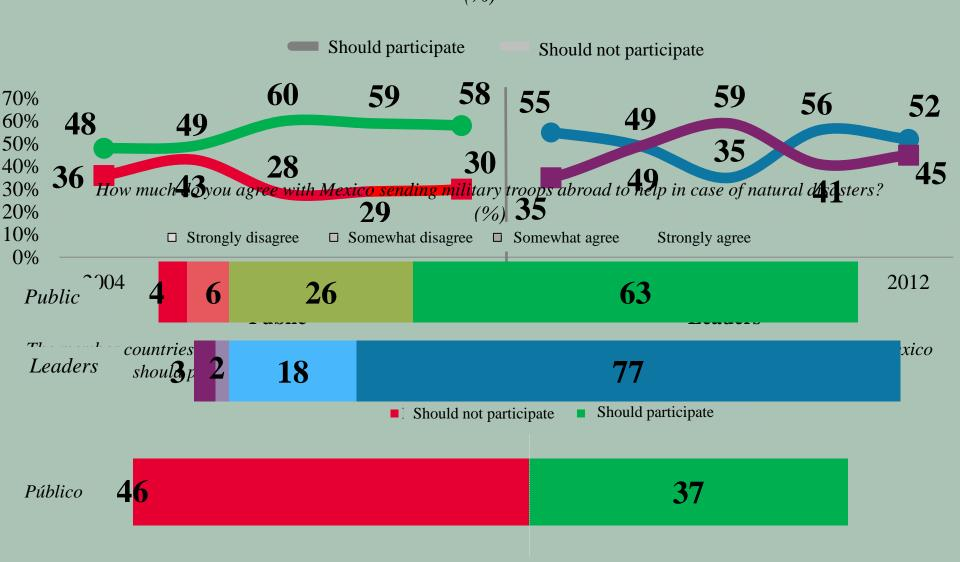
Do you think is good or bad to disseminate the ideas and customs of other countries in Mexico? (% of "good")



Does not include percentages of "Bad", "Depends", "Don't know" and "No answer".

Peacekeeping Operations

Tell me, if the un asks member countries to participate in a military or police peacekeeping force, commonly known as blue helmets, being sent to some part of the world, what do you think Mexico should do? (%)



BUT...Supranational Identities are not Rooted in Geography

Tell me, what do you most closely identity with...?

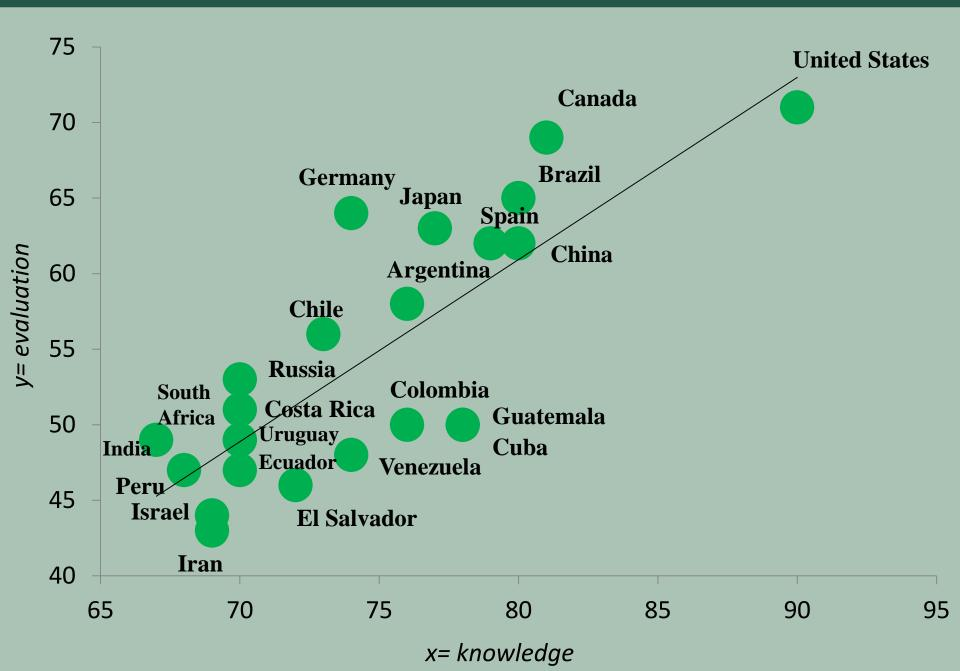


4. ALIGNMENTS, SYMPATHIES, ANTIPATHIES

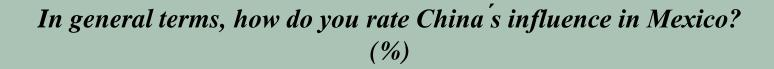
Evaluation of Countries

Now I would like you to measure your feelings towards some countries; 0 means a very unfavorable feelings, 100 is a very favorable feelings and 50 is neither favorable nor unfavorable (Average) Public Leaders 76.5° **70° 71° North America 79° 79°** United Canada Germany **States 69**° Developed **49° Countries** Canada **Russia** 77° 74° Brazi nan 71° 58° United **64**° 64° South **48°** 57° States Africa **Brazil** Germany South Peru Africa **65.2°** עט RICS **51.4°** Ch **47° 47° 63°** Latin **45°** 57.9 Peru **Ecuador** Japan Americ Iran R a **49° 64**° **50°** 55.3° Spain E Centr **50°** Salvador Costa entral 43 **61°** Ameri Guatemala Rica 6 E nerica Iran Uruguay Colo

Relation between Evaluation and Knowledge



The Influence of China in Mexico



Leaders

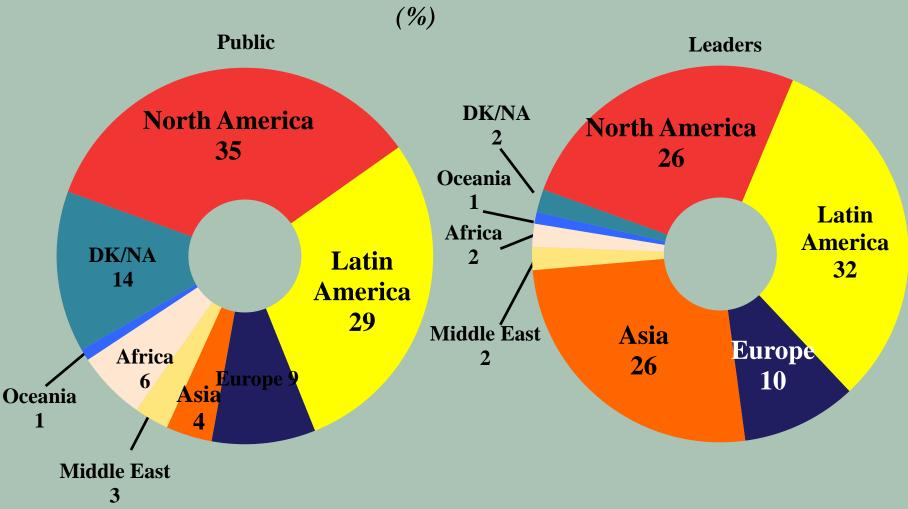
Positive Positive 35 **49** Negative Negative **19 Neither Positive** 22 **Nor Negative Neither Positive 43** nor Negative 25

Positive is the sum of "Very positive" and "Positive". Negative is the sum of "Very negative" and "Negative".

Public

Regional Preferences

Tell me, what region of the world should Mexico pay more attention to?



US Image has Improved: Feelings towards the United States

Which of the following words best describes your feelings about the United States?

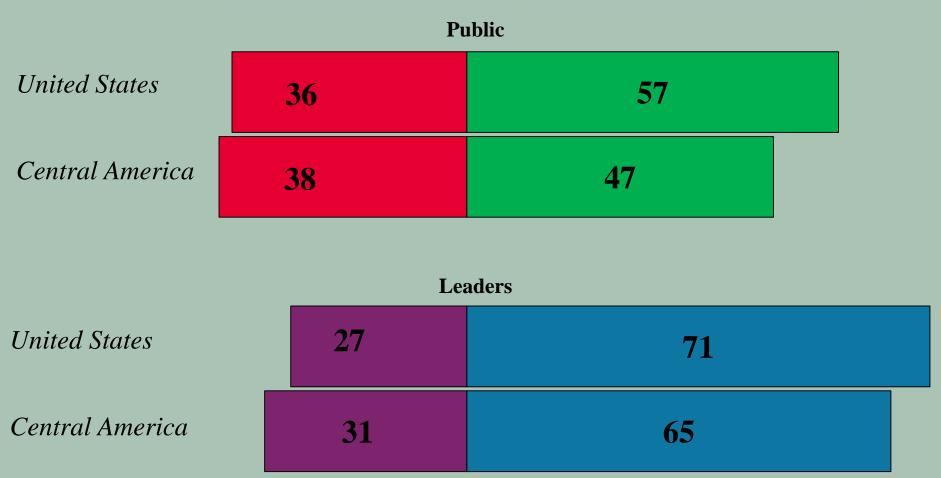


Does not include the percentages of "Indifferent", "Dont't know" and "No answer".

Proximity: Advantage or Problem?

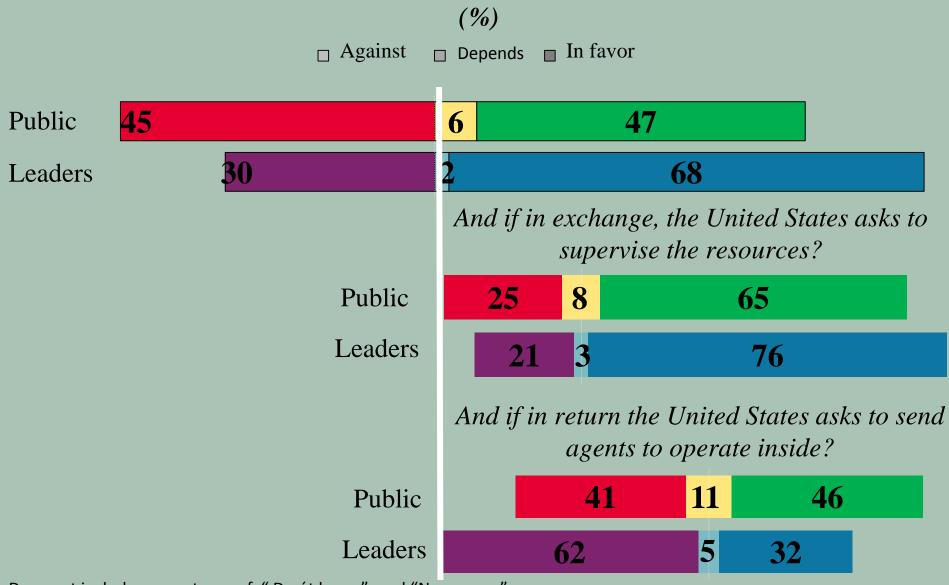
Tell me, what is more in line with what you think: for Mexico, being a neighbor of the United States/Centro America is more an advantage that a problem or more a problem than an advantage? (%)

 \square More an advantage than a problem \square More a problem than an advantage



Support for Cooperation with the US on Security Issues

Are you for or against Mexico's receiving financial aid from the United States to fight drug-trafficking and organized crime?



5. SOME PARADOXES AND CONTRADICTIONS ABOUT MIGRATION

Opinion of Foreigners varies by Origin

Now, please tell me your opinion regarding the following groups of foreigners who live in Mexico. Is it very good, good, bad or very bad?

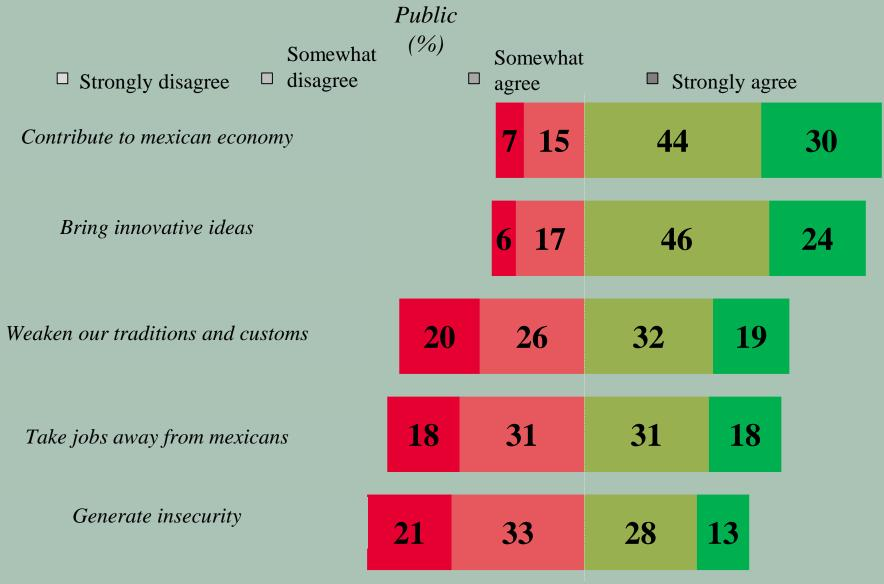
		28	Public (%)	-	
	□ Very bad	□ Bad	□] Neither	□ Good □ Very good	
American	4	16	18	48	7
Chinese	3	16	19	48	5
Spanish	4	14	21	45	6
Cubans	5	14	23	40	4
Argentine	5	15	23	39	3
Colombians	7	18	21	35	3
Guatemalans	8 2	23	21	33	2

What is your general impression of Central American migrants in Mexico?

Very unfavorable	Somewhat e	Somewhat avorable	□ Very favorable	
Central American migrants	11 25		49	9

Attitudes towards Immigrants varies by Issue

In general, how much do you agree or disagree with the following statements regarding foreigners living in Mexico? Foreigners who live in Mexico...



More Rigths for Mexicans Abroad than for Immigrants in Mexico

How much do you agree or disagree with foreigners/mexicans who live in Mexico/abroad being allowed to... Public (%)

□ Strongly disagree	□. Som	ewhat disagree	□ Somewhat a	agree 🗖	Strongly ag	gree
Have access to public education						
Mexicans	us 1 4		65			
Foreigners	2 6	41	50			
Get a job under the same conditions as local citizens						
Mexicans	16	27	65			
Foreigners	4 10	40	44			
Bring their family to live with them						
Mexicans	5 10	34	50			
Foreigners	5 10	46		38		
Voting in the country of residence						
Mexicans 9	13	29	4	15		
Foreigners 19	18	31	30			

Actions Against Undocumented Immigration

And regardin the undocumented immigrants who come into Mexico, how much do you agree or disagree with each of the following measures that the Mexican government should take?

(%)

□ Strongly disagree	□ Somewhat disagree	□. Somewhat agree	□] Strongly agree			
Having a temporary workers program						
Public	6 1	4 49	29			
Leaders	7 1	0 44	38			
	Increasing border	r controls				
Public	<mark>8 2</mark> 1	44	25			
Leaders	11 14	5 38	35			
	Deporting them to their country of origin					
Public	11 28	40	17			
Leaders	21 24	36	18			
	Allowing them to enter without obstacles					
Public	19 2 9	36	14			
Leaders	34 26	26 14				
	Building walls along the borders					
Public	44 26	19 7				
Leaders	74 15	5 7 5				

Main Lessons

- Generally positive on liberalization ...
- ... except for oil
- Heart in Latin America, heads in North America
- Generally welcoming ...
- Latin Americans are worst evaluated
- Demand more for conationals abroad than willing to give immigrants in Mexico

Notes on Methodology for the Public				
Target Population	Mexicans 18 years of age or older, living within the national territory			
Sample Size	2,400 people			
Data Collection Method	Face-to-face interviews conducted in the respondent's private home			
Sampling Error	+/- 2.0% for the entire sample			
Survey Date	August 18th to September 20th, 2012			
Notes on Methodology for Leaders				
Target Population	Mexican Leaders with managerial or administrative positions in five sectors: govern- mental, political, private sector, media and academia, and Social, Civic and Non-Profit.			
Sample Size	535 people			
Data Collection Method	Personal interviews by telephone			
Sampling Error	+/- 4.4% or the entire sample			
Survey Date	July 16th to Oct 31th, 2012			

nup.//mexicoyennunuo.enue.euu