

How to Optimize Human Biology: Wilson Where Genome Editing and Artificial Intelligence Collide

By Walter Johnson and Eleonore Pauwels

SUMMARY

Genome editing and artificial intelligence (AI) could revolutionize medicine in the United States and globally. Though neither are new technologies, the discovery of CRISPR in genome editing and advances in deep learning for Al could finally grant clinical utility to both. The medical use of these technologies individually could result in their eventual combined use, raising new and troubling ethical, legal, and social questions. If ongoing technical challenges can be overcome, will the convergence of AI and CRISPR result in practitioners 'optimizing' human health? And could viewing human biology as a machine result in a willingness to optimize biology for reasons other than health alone? Given the rapid technical progress and potential benefits of genome editing and AI, answering these questions will become more pressing in the near future. Such concerns apply not only to the United States, but to the international medical community. Notably, China has demonstrated its desire to be a global leader in both genomics and AI, which could indicate the potential of these technologies to converge in China soon. What form should the international governance of these technologies take and how will it be enforced? To ensure responsible progress of genomics and Al in combination, a balance must be struck between promoting innovation and responding to ethical, social, and moral quandaries.

GENOME EDITING IN MEDICINE

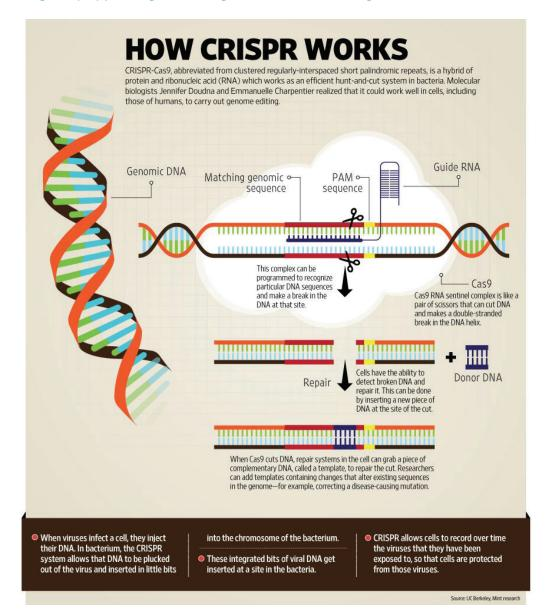
The term 'genome editing' has reemerged as a hot topic in the last five years. Recent breakthroughs in the gene editing technology CRISPR have invigorated the biotechnology community with the promise of precisely manipulating the genome of any organism, including humans¹. While many scientists express interest in this technology for basic research, the potential impact of genome editing in medical treatments looms in the distance. Decisions about the clinical use of CRISPR are coming.

Knowledge of clustered regularly interspaced short palindromic repeats (CRISPR) arose from years of initial research on bacterial immunity, but experts have begun to recognize the power and potential of this technology in broader gene editing.² The new method found in CRISPR offers significant advantages over existing methods like zinc finger nuclease (ZFN) and transcription activator-like effector nucleases (TALENs). Experts now tout CRISPR as more efficient, simpler to use, and more able to edit many genes at once than older methods.³ Interest in this technology has grown exponentially in the last 5 years since scientists first demonstrated it could successfully edit DNA alone⁴ as well as DNA inside cells.⁵

CRISPR edits DNA by acting as a pair of "molecular scissors" to 'cut' and 'paste' DNA in the genome (see Figure 1). To accomplish this, the CRISPR-associated (Cas) protein uses a short segment of RNA to find the genomics sequence of interest.⁶ This feature makes this technology easy to use, as experts only need to change the guide RNA to locate different genes and can utilize the same CRISPR-Cas unit. Once the CRISPR-Cas system arrives at the target gene, the Cas unit can edit the DNA using a variety of mechanisms to insert, delete, or replace DNA at that site.⁷ This function should prevent CRISPR-Cas from making edits on other genes, as it should only edit once it arrives at the target. The variety of genome editing functions this technology can perform also contribute to its wide applicability.

Medicine for the Next Generation(s)

Some of the most significant applications of genome editing include medical uses for humans, as CRISPR could be deployed to repair disease-causing mutations.⁹ Practitioners could deploy this technology in the clinic in two broad ways, somatically or in germline modifications. Somatic therapy refers to editing the DNA in the cells of a human after birth, rather than during prenatal development.¹⁰ New types of therapy for existing diseases like cancer could appear when utilizing this technology, including editing immune cells to better target cancer.¹¹ This application of CRISPR represents another kind of gene therapy, which is not unprecedented and presents less controversy than other uses of the technology.¹² CRISPR as gene therapy may appear in clinics in the Figure 1. "How CRISPR Works." (UC Berkley, Mint Research, and Mehta, N.) as originally appearing in "How genes are edited using CRISPR-Cas9"⁸



short-to-medium term, especially as clinical trials may begin soon in the United States¹³ and many more have already begun¹⁴ or will start soon¹⁵ in China.

Both the greater controversy and potential around CRISPR comes from the future potential to perform germline genomic editing. This form of therapy could prevent genetic risk or disease before it occurs by editing the genome of an egg, sperm, or embryo and then using in vitro fertilization to develop a child.¹⁶ Rather than simply treating cancer

as it arises in adults, CRISPR promises the ability to edit out mutations from genes such as BRCA1 to lower the cancer risk of children even before birth.¹⁷ Genome editing similarly could correct mutations which cause debilitating genetic conditions including Huntington's disease or cystic fibrosis, ensuring future generations will not suffer from such ailments.¹⁸

However, techniques for germline editing poses safety and ethical issues both for the child born and for any children they have, as these genetic modifications will appear in subsequent generations.¹⁹ Off-target effects, or the possibility of altering unintended parts of the genome, have presented an increased concern since a publication in Nature Methods suggested such effects occur more often than previously thought.²⁰ Germline CRISPR use can result in mosaicism, where successful genome edits occurs in only a fraction of an embryo's cells.²¹ Such non-uniform edits may fail to prevent a disease from occurring or could pose novel health complications. A recent development in methods involving earlier exposure of an embryo to CRISPR may aid in reducing off-target effects and mosaicism (see Figure 2),^{22,23} though these groundbreaking findings will benefit from further study. Epigenetic effects may further complicate germline editing, as epigenetic factors augment an organism's genome after conception to impact whether, where, and how the body expresses genes.²⁴ Somatic therapies may have effectiveness problems as well, as the human immune system could potentially (and correctly) recognize the CRISR-Cas9 enzyme as non-human and develop antibodies that inhibit these gene editing tools.

Medical use of CRISPR germline editing would almost certainly necessitate Congressional action. Current appropriations forbid the National Institutes of Health (NIH) from funding research which creates or destroys human embryos and provide no funding for the Food and Drug Administration (FDA) to review germline editing products.²⁷ These barriers functionally prevent medical research on human germline editing in the US. While clinical use will require the above issues to be resolved, it remains likely that CRISPR germline editing may appear as clinically available in the medium-to-long term.

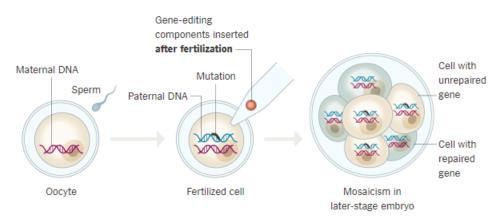
Biology as a Machine

The advent of molecular biology, genomics, and now CRISPR have promoted a conceptualization of biology as a machine. This view describes cellular and genomic functions using comparisons to engineering or software concepts.²⁸ Scientists describe mitochondria as "powerhouses,"²⁹ kinesins as "motors" that move "cargo,"³⁰ and insulin producing microorganisms as "factories."³¹ Understanding natural and synthetic biology in these terms allows for simplified communication of complex ideas without steeping the discourse in field-specific jargon. This presents benefits for scientists intending on communicating with others outside of their field, the public, or decision makers.

Figure 2. Description of earlier embryo editing methods versus methodology in the recent US study (Nature, The New York Times, Belluck, P.) as originally appearing in "In Breakthrough, Scientists Edit a Dangerous Mutation from Genes in Human Embryos"²⁶

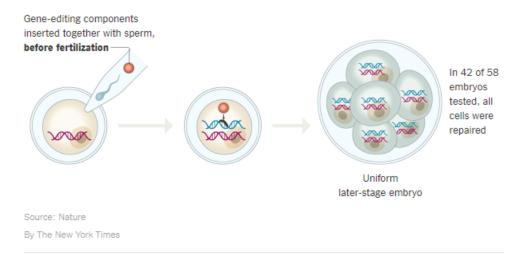
FIRST TECHNIQUE

When gene-editing components were introduced into a fertilized egg, some embryos contained a patchwork of repaired and unrepaired cells.



NEW TECHNIQUE

When gene-editing components were introduced with sperm to the egg before fertilization, more embryos had repaired mutations in every cell.



However, expressing biological concepts primarily with engineering analogies may have second order effects on how the researchers view their work and how these fields advance.

Viewing biology as a machine arises from the core philosophy of synthetic biology – the engineering concept of design applied to assembling new biological systems to perform a task.³² Practitioners conceptualize building new organisms by using living 'building

blocks' and genetically 'programming' the living machine to perform a wide spectrum of tasks.³³ This programmability of genomes in living machines allows for synthetic biologists to design novel functions into their biological machines, which may not appear in nature,³⁴ and gives way to a problem solving mentality towards living systems. Scientists have similarly embarked on work to utilize DNA for data storage, with a group succeeding in storing a movie and computer operating system in DNA.³⁵ This exposition of biology into computer science reflects a larger shift of conceptualizing biology as a machine, which can be programed and designed to perform tasks, as any other machine.

OPTIMIZING THE HUMAN BIO-MACHINERY

Genome editing may have human medical applications, which could open possibilities in the 'optimization' of human biology. Viewing biology as a machine could result in somatic CRISPR therapies conceptualized as the equivalent of software 'patches' to improve an existing system. But CRISPR also may enable germline editing on human embryos, potentially yielding experts greater ability to design and optimize the 'software' of human biology at an early stage. A university hospital recently described genetically modifying immune cells to better combat cancer as "manufacturing" the cells and reported work on "the problem of manufacturing T-cells in a process that is easy to control, understand, and scale up."³⁶ The presence of a mechanical conceptualization of biology amongst citizens and medical practitioners could promote the acceptance of CRISPR applications in humans. Viewing genome editing applications in therapeutics as software 'patches' or prelaunch 'debugging' could make this technology appear less foreign to the end-users.

Artificial Intelligence Could Revolutionize Genomics

Artificial intelligence (AI) represents an emerging technology with the potential to significantly impact the medical field. Progress in deep learning has enabled this shift, in which AI can learn by experience.³⁷ This type of learning bears similarities to how children acquire new information, and the technology functions by utilizing program architecture that resembles the human brain.³⁸ Such an approach involves machine intelligence recognizing patterns in data and learning from its mistakes to better identify or classify new information.³⁹ Deep learning specifically supports this function of AI by allowing the machine to recognize many layers of patterns; like identifying an animal by first recognizing its outline, then focusing on more specific details like fur.⁴⁰ This technology continues to find use in a variety of settings from recognizing cats in YouTube videos⁴¹ to predicting RNA splicing patterns in mouse cells.⁴² AI technology can additionally utilize optimization tools and even contribute to new optimization methods.⁴³ These capacities of deep learning to identify patterns from large datasets and optimize systems may provide a powerful tool when combined with genome editing.

Due to advances in AI, this technology holds new potential uses in the clinic and in medical research. Deep learning software has demonstrated its ability to diagnose images of skin cancer⁴⁴ and microscopy images,⁴⁵ and predict disease in hospitals after reviewing patient medical records.⁴⁶ These AI learn to diagnose medical conditions by utilizing experiential knowledge, resembling how physicians are trained during residency.⁴⁷ Beyond the clinic, the technology can provide powerful analyses of currently available scientific information to model the molecular mechanics of how genetic variation causes disease.⁴⁸ Similarly, AI appears set to analyze a large number of genetic datasets, in a partnership between Google and Genomic England.⁴⁹ This capacity of deep learning to diagnose, predict, and find new patterns in how genetic disease operates could make AI an invaluable companion to clinical medicine. Access to cloud computing stands to further bolster these abilities as well as patient accessibility.⁵⁰ As Al continues to expand into the medical realm, the tool could have a powerful effect on how practitioners utilize genome editing. Since the new biology aims to optimize living machines to best perform their intended functions,⁵¹ gene editing practitioners may take this mentality to maximizing a patient's ability to live a healthy life. Particularly if human biology is viewed as a machine, deep learning could find use in instructing experts on where to use technologies like CRISPR in the genome to 'optimize' the human body.

Limitations in Artificial Intelligence

Applying deep learning to genomics and gene editing does come with limitations. While Al promise powerful new analytical and diagnostic methods in medicine, current machine learning software and their developers lack the capacity to explain how the programs arrive at their conclusions.⁵² This curious "black box" character of the technology could complicate risk assessments, as an inability to understand how Al "thinks" creates issues in identifying possible areas where the machine could fail or make mistakes.⁵³ Should a program provide an incorrect diagnosis that influences patient and physician medical decision making, understanding why the technology made an error could pose a challenge. Furthermore, the quantity and quality of scientific information available could restrict the accuracy of deep learning projects attempting to model human biology and make predictions from those computations.⁵⁴ Additional accuracy challenges to these Albased computational biology projects may also arise from an incomplete understanding of the natural plasticity of biology, obscured by such factors as epigenetics, geneenvironment interactions, and other variations between patients.⁵⁵ These informational bounds on the models produced by Al create a need for time-intensive research to confirm their conclusions about the clinical significance of genes, as the type and amount of information fed to deep learning software limits its potential outputs.⁵⁶ Validating Al predicted medical phenomena could rise in prevalence and importance moving forward, especially as the current knowledge of the clinical significance of disease causing mutations continues to evolve.^{57,58}

CONVERGENCE: CRISPR AND AI

The concept of deploying AI and genome editing in combination to 'optimize' human biology could occur in the foreseeable future. Advances in deep learning already enable Al to contribute to the genetic diagnosis of cancer, through liquid biopsies,⁵⁹ and provide actionable medical recommendations to patients using their medical history.⁶⁰ And some genomics companies have already begun to pursue machine learning assets to boost their disease risk assessment potentials.⁶¹ These developments suggest that AI could actively participate in medical decision making around germline genome editing in the future, especially considering the extent of data analytics required to interpret the human genome.⁶² Employing medical germline editing may occur in the relatively near future as well, as the National Academies of Sciences, Engineering, and Medicine recently released a report recommending authorizing this technique under certain conditions.⁶³ Specifically, the Academies would permit human embryonic CRISPR use to prevent severe diseases which lack other operational medical therapies. This represents a departure from other evaluations of this technology, which push for further ethical review of the technique.⁶⁴ Applying gene editing to prevent genetic disease in this fashion could find significant benefit from AI tools which advise practitioners on where to use CRISPR in the genome to optimize health. The analytical power of deep learning could enable this technique by evaluating human biology and the genome similarly to an ordinary machine requiring streamlining. Figure 3 illustrates the basic steps by which this process could occur in the future.

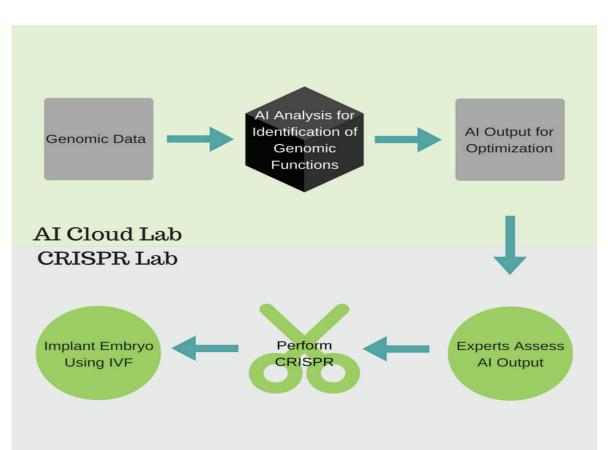


Figure 3. Schema for the optimization of human biology using AI and embryonic CRISPR techniques in combination.

Al optimization represents a value-free process, however, and would not independently incorporate moral or ethical judgements. This could exacerbate tensions over deploying CRISPR for human enhancement – the improvement of biological abilities above the level of the average person. While the recent National Academies report delineates between using technology to perform a disease-correction or to augment biology, they do not categorically rule out human improvement.⁶⁵ The Academies called for public engagement prior to utilizing CRISPR to increase human biological abilities, but defining enhancement and distinguishing it from using genome editing to optimize human health poses challenges. For example, increasing muscle mass above normal levels likely represents such an augmentation. But altering the human genome to unnaturally decrease a patient's risk of cardiac disease presents a more challenging case to classify,⁶⁶ as could many other uses of CRISPR to lower risk and promote health.⁶⁷ Such risk-lowering alleles would contribute to patient wellbeing and Al tools designed to aid in maximizing human health would likely include these genes as advantageous targets for

CRISPR. Since current deep learning technology operates by identifying patterns rather than adhering to preprogramming, ⁶⁸ the software would likely be unable to appreciate the ethical nuances of enhancement versus disease prevention.

Viewing biology as a machine could further distort the line between deploying CRISPR for disease prevention versus for augmentation. Should AI determine that editing the human genome for increased health requires the use of risk-lowering alleles, the biologyas-a-machine perspective may express agnosticism towards applicable concerns over enhancement. Since a primary goal of this engineering mentality is to optimize its target system, conducting these genomic edits may represent the best way to achieve this goal and promote patient health. Arguments for germline editing may find use in justifying these actions, as edits which maximize health may represent a durable way to prevent disease and increases autonomy in the resulting child.⁶⁹ This perspective may also apply to CRISPR use resulting in more obvious enhancements, if these edits similarly produce optimized health. If deep learning analysis determines that genetical modifications which enhance eyesight also lowers the risk of ocular disease or if bolstering human brain function leads to later onset of cognitive decline, performing such modifications would both enhance the resulting child and optimize their biology for health. Such Al-enabled uses of CRISPR in the germline could challenge the significance of distinguishing between augmentation and disease prevention.

Human Optimization Beyond Health

Just as a machine can be optimized to perform varying functions, gene editing in combination with artificial intelligence could enable the honing of human biology for purposes other than solely improved health. Recent genetic diagnostics which claim to predict the physical characteristics of a newborn⁷⁰ could herald a time when this type of information becomes applicable to CRISPR germline editing. Though experts question the clinical validity of information about the genetic nature of physical traits or personality.⁷¹ Combined applications of AI and CRISPR may be presented as a potential to optimize human biology for physical characteristics and not solely health, prompting more classical concerns for enhancement.⁷² Relatedly, conversations about optimizing humans for space travel have already begun,⁷³ including thoughts on reducing stature and boosting the body's ability to respond to radiation. Genomic testing already exists to determine if an individual possesses genetic variants which would be valuable in space,⁷⁴ a task which could be further augmented by AI analysis to identify variants which would maximize these attributes. Viewing biology as a machine influence these conversations

as well, contributing to proposals to radically modify human biology to confer photosynthetic properties – a potentially useful trait for interstellar living.⁷⁵ Engineers can grant a machine new functionalities to better perform its tasks, a mentality which manifests in discussing adding photosynthetic capabilities to humans. Such biological additions would require a great amount of data analysis and optimization to prevent negative health consequences, and fortunately both would likely be assisted by AI tools.

More Research and Development Needed for Germline Editing with AI

These technological applications at the convergence of CRISPR and deep learning would require further strides in research and development, as current tools could not perform these functions. The connections between many genes and disease remain poorly characterized, especially given the countless alleles with unknown impact on disease which experts continue to discover.⁷⁶ The scientific community has thus criticized researchers claiming to have found relatively simple connections between genetic factors and complex diseases.^{77,78} Scientists have similarly disputed the merit of using genomics to give potentially overconfident counsel on preventing disease and improving health.⁷⁹ This evolving subsection of the genomics industry often offers genetic sequencing directly-to-consumers and can provide advice on anything from diet modification to boosting soccer performance.^{80,81} Genetic tests which predict physical characteristics of newborns have received even harsher criticism from experts.⁸² And recent research in CRISPR suggest that adding a new gene to a human embryo may present more challenges than originally thought.⁸³ In experiments that tried to replace paternal DNA with a new gene, the embryo instead copied the DNA from the maternal gene, which could pose new challenges for editing embryos with two copies of diseased genes or for making progress in enhancement.84,85

The "black box" and insufficient data (quantity or quality) limitations on AI similarly restrict the possibility of machine learning optimization of human biology without further work. Advances in deep learning techniques alone may prove insufficient to improve the capacity and address the limitations of AI,⁸⁶ and new approaches to the technology demand time and resources – potentially delaying the use of machine intelligence in genomics further. Ultimately, a successful medical product using germline editing (with or without AI) and FDA approval would almost certainly require more comprehensive genomics and machine learning research, substantial clinical testing, and the mitigation of remaining uncertainties.

THE US-CHINA RACE

Patient Perspectives in the U.S.

A recent meta-analysis⁸⁷ of polls on United States citizens helps in clarifying sentiments on human genome editing from the broader American public. For somatic gene editing, the studies found Americans generally support using technologies like CRISPR in treatment of inherited or acquired disease, but disapproved of enhancement. The public largely condemned any type of germline modification, worse for germline edits resulting in human augmentation. Of note, the study also identified relatively low scientific literacy on genome editing, finding a majority of U.S. citizens rarely hear of the technology and lack familiarity with terms used to describe it. These data suggest that the general American public would disapprove of Al-based genome optimization at this time, even to maximize human health and specifically to maximize other traits.

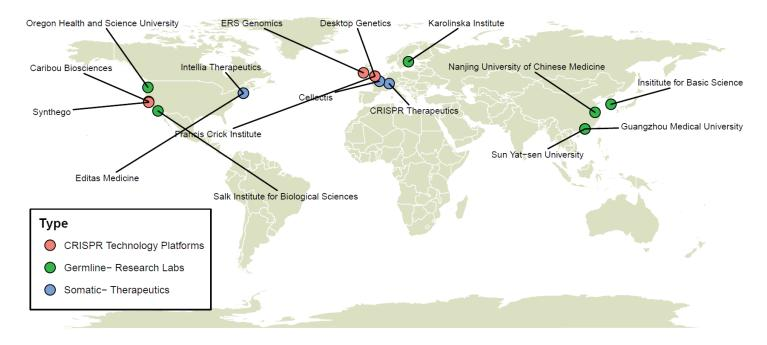
However, citizens did not universally oppose germline editing⁸⁸ and subpopulations within the broader public may be more inclined to back such technologies. Patient community and advocacy groups may serve as supporters for embryonic genome editing to improve health. The patient community for the autism spectrum has demonstrated considerable interest in genomic sequencing and research, even if testing does not directly aid in selecting therapies.⁸⁹ Should genome editing provide a method of preventing such conditions, patient communities could advocate more strongly for these techniques than the average citizen. Especially in rare disease patient communities, whose future progeny could potentially benefit greatly from germline editing,⁹⁰ some citizens may more readily support AI-optimized CRISPR interventions for better health. The recent argument that using CRISPR to replace a diseased gene inherited from one parent with a healthy one from another represents "genetic correction" and not "modification" could similarly promote more positive views of human genome editing.⁹¹

China: A Rising Superpower in Genomics and AI

The United States will not be the only nation who could utilize human genome editing, with or without AI optimization. Many other countries in Europe and Asia conduct work on CRISPR, with China as a notable example. Largely as a result of its industry's work in DNA sequencing, China has emerged as an international giant in biomedical research and precision medicine in recent years.⁹² The Chinese biomedical science community may soon overtake U.S. scientists in the number of research articles published in well-known academic journals⁹³ and China's biotechnology industry has discovered an increasing number of drugs in recent years.⁹⁴ China has rapidly expanded its funding of synthetic biology research and could surpass American funding by 2020.⁹⁵ Chinese scientists have

aggressively moved forward with research on CRISPR in this context, and upset the international community in the last two years when groups reported using CRISPR in human embryos on three separate occasions.^{96,97,98} Suboptimal data transparency has further confounded efforts for outside parties to evaluate Chinese medical research on CRISPR.⁹⁹ However, following these firsts in China, other groups in Sweden, the U.K., and now the U.S. (without federal funding) have also pursued genome editing in human embryos.^{100,101} Figure 4 presents a map with the locations of laboratories with lead investigators known to be pursuing research on human germline CRISPR techniques, overlaid with locations of companies pursuing other uses of CRISPR.

Figure 4. Map of primary laboratories engaged in human germline CRISPR research and companies pursuing somatic therapies and other CRISPR uses (Dunlap, G.).



The United States and China hold different social perceptions of the use of CRISPR in human embryos as well. The Chinese public largely responded positively to the use of genome editing in human embryonic stem cells by research teams in China.¹⁰² Both professional and social media celebrated the work for its contributions to the scientific field and most, but not all, did not express significant ethical concerns over the use of CRISPR. In contrast, many Western stakeholders maintain that these experiments demonstrate lax regulation of emerging biotechnologies in China. Others have argued China remained within appropriate ethical bounds while performing these experiments and note that the group received ethical approval from its home institution.¹⁰³ Current

Chinese patent law prevents patents on human germline modification due to moral principles, however other legal and regulatory structures in China may not be adequately prepared to address moral and ethical concerns arising from human CRISPR use.¹⁰⁴

These trends in biomedicine mirror the significant recent increases in Chinese investment in AI research, both at home and in international groups.¹⁰⁵ Top technology firms in China employ machine intelligence technology of comparable caliber to leading American companies.¹⁰⁶ Further, the Chinese computing industry has surpassed U.S. efforts with two different supercomputers, hinting at a considerable potential for machine intelligence.¹⁰⁷ The prioritization of AI research may find use in the healthcare sector, as a new collaboration in China has embarked to utilize this technology to interpret massive amounts of health information including personal genomics.¹⁰⁸ This resembles recommendations made by the Chinese Academy of Sciences to prioritize genomics research, and even to accelerate work in this field by exploiting computer modelling to optimize synthetic living systems.¹⁰⁹ Such policy recommendations for optimization of biological machines in combination with projects to use AI to understand genomic and other health data could foreshadow a time where AI-based optimization of human embryonic CRISPR procedures becomes acceptable in China.

Potential Futures for Human Optimization in China and Abroad

Applications of genome editing with an AI companion may find uses beyond maximizing health. A genetics firm recently announced a newborn DNA sequencing service in China which will offer interpretations not only for disease risk, but also for various physical characteristics.¹¹⁰ This interpretation will include deterministic predictions about likely physical appearance, personality traits, and even more obscure items including musical ability – following trends in emerging pseudoscientific genetic counseling.¹¹¹ Independent of whether this type of interpretation is useful today, providing and accepting genomic empowered predictions of physical characteristics could lead to considerations of gene editing at those loci in the future. Social acceptance of such medical predictions or interventions in China could press Chinese AI-based CRISPR use to optimize human biology for physical characteristics, not solely for improved health. The possibilities for this type of optimization could have further ethical consequences should scientists better understand the genetics behind cognitive function and emotional capacity, with recent studies finding some genetic connections to intelligence¹¹² and empathy.¹¹³

Should China permit the use of CRISPR germline editing, with or without AI analysis, citizens of other nations could potentially access this technology through medical tourism. The concept of medical tourism involves patients travelling to another jurisdiction with the intent to receive medical treatment,¹¹⁴ and could have a role in the accessibility of germline genome editing. High profile medical tourism for embryonic

procedures has already occurred in recent years with mitochondrial donation, a technique which functionally replaces diseased mitochondria in a human embryo with healthy ones.¹¹⁵ In 2015, an American physician performed the technique for a Jordanian couple in a Mexican medical institution.¹¹⁶ Mitochondrial donation was not legally permitted in many Western nations at the time, though no prohibitive legal barriers existed in other jurisdictions like Mexico. Reports exist of mitochondrial replacement occurring in other nations, including China and Ukraine.¹¹⁷ The reality of patients and physicians engaging in medical tourism to perform embryonic treatments with emerging biotechnologies suggests the same could occur with CRISPR germline editing, and one U.S. based scientist has already suggested a willingness to consider this.¹¹⁸ Obtaining access to a medical intervention, illegal in one's jurisdiction and not another, can motivate patients to participate in medical tourism.¹²⁰ The significant hype present in media coverage of the medical potential of CRISPR in combination with U.S. citizen perceptions of slow regulatory approval of medical innovations could exacerbate medical tourism for genome editing.¹²¹

REGULATORY CONSIDERATIONS

As genome editing and artificial intelligence continue to evolve, medical products incorporating one or both technologies will begin to seek market access. The FDA already approved the first diagnostic product utilizing deep learning earlier this year, which will find use in cardiology clinics.¹²³ Later in 2017, the agency will make a final decision on approval of two cancer treatments using somatic gene editing of immune cells, and its advisory panel recently and unanimously recommended approval for the Novartis version of this therapy.¹²⁴ As the agency continues to consider how to address these technologies in medical products, it may be appropriate to deliberate over adequate oversight for future products which involve both genome editing and AI. This is especially important for germline genome editing applications, as no medical product performing human germline modifications has sought FDA approval before and experts remain uncertain about how FDA would classify and then regulate germline technologies. For somatic uses, the Novartis immune-editing therapy would receive drug status if approved¹²⁵ and somatic gene therapy applications of CRISPR likely fall under existing FDA biologics oversight.¹²⁶ Human embryonic gene editing may be treated differently, though the precedent of FDA drug regulation for assistive reproductive technologies could result in drug oversight for germline CRISPR.¹²⁷ Others question if FDA might apply device regulation to genome editing.¹²⁸

Regulation of AI in genomics presents another set of challenges for FDA, falling under medical device regulation and the evolving oversight category of software as a medical device (SaMD). FDA has expressed interest in establishing a digital health unit to

address products including SaMD, and the potential enactment of the proposed 2017 medical device user fee legislation could advance this goal.¹²⁹ However, the agency has refrained from establishing or discussing policies specific to artificial intelligence to date. Abstaining from setting hard regulations would prevent regulatory lock-in and potentially onerous or inappropriate industry oversight, though some have suggested FDA is currently agnostic to "black box" concerns arising from deep learning in medical diagnosis.¹³⁰ In the case of Al-based CRISPR use, such black-box issues could present unique safety and effectiveness challenges and may require further consideration. Especially if germline editing becomes regulated as a drug, the FDA's companion diagnostic oversight may present a method of assessing safety and effectiveness of genomic sequencing and AI analysis of that data. This option, however, would not currently capture laboratory-developed tests, which represent a large percentage of genomic diagnostics.¹³¹ The FDA has further indicated its interest in advancing international harmonization of software medical device oversight, including with International Medical Device Regulators Forum.^{132,133} Such international efforts could present opportunities to resolve ethical and legal dilemmas across jurisdictions over items such as Al-driven genome editing.

Several other agencies could support appropriate regulation of Al-enhanced germline editing. The Centers for Disease Control and Prevention (CDC) houses an established office for assessing public health with respect to genomics, ¹³⁴ and may find increased utility over genome editing. This agency could potentially aid in coordinating or evaluating longitudinal studies into the health of individuals born using germline modification techniques – an important step required for safety oversight.¹³⁵ The Federal Trade Commission (FTC) could play a role in the regulation of genomic/machine learning technologies by leveraging its expertise in educating consumers and tackling misleading or inaccurate claims on products. This agency has already taken an interest in direct-toconsumer (DTC) genetic testing¹³⁶ and could support other regulatory activities around genome editing. While not a classic regulatory agency, the NIH can influence the direction of genome editing and AI technology by making policy-based decisions about research fund. This could include funding studies to determine the clinical significance of poorly understood genes, evaluating the capacity and limitations of deep learning in a clinical setting, and social science investigations into the impacts of Al-based germline editing.

POLICY RECOMMENDATIONS

- The United States Congress should commission a study on the ethical, legal, and social implications of employing AI to augment the medical use of genome editing. Creating appropriate oversight mechanisms will depend on evaluating the various potential consequences of these two technologies converging. Assessing public sentiments and perceptions about the prospect of AI-driven genome editing will support this process.
- The U.S. government should fund research in human genomics and artificial intelligence which will aid in risk assessment and mitigation of medical interventions utilizing one or both technologies. Research is needed in multiple areas including in improving the accuracy and effectiveness of CRISPR, cultivating a better understanding of the clinical significance of various genetic loci and variants, demystifying the "black box" of deep learning to investigate how Al makes decisions, and evaluating the impacts of Al diagnosis on medical decision making.
- Federal regulators, industry members, scholars, and other experts around genomics and artificial intelligence should begin to converse about suitable oversight mechanisms for germline genome editing and diagnostic AI, especially when used in tandem. Striking a compromise between safety and innovation is key to protecting public health while allowing these emerging technologies to develop and maintaining U.S. leadership in these technological realms. Which regulatory bodies to involve and their roles and responsibilities in oversight should be deliberated.
- The current administration should consider how to collaborate on research and industry endeavors with leading nations in both genomics and AI, including China. International collaborative research development efforts may allow for more collective decision-making on how to proceed ethically with investigations into these technologies, especially at the interface of genomics and deep learning.
- The United States government should consider beginning dialogues with leading nations in genomics and AI, including China, on harmonizing governance approaches to these technologies – both individually and at their convergence. The Office of Science and Technology Policy or another appropriate body could engage these conversations to identify and make recommendations on balancing varying values and norms.

ENDNOTES

- Ledford, Heidi. "CRISPR, the Disruptor." Nature News 522.7554 (2015): 20. www.nature.com. Web.
- 2 Hsu, Patrick D., Eric S. Lander, and Feng Zhang. "Development and Applications of CRISPR-Cas9 for Genome Engineering." *Cell* 157.6 (2014): 1262–1278. *ScienceDirect*. Web.
- 3 Nemudryi, A. A. et al. "TALEN and CRISPR/Cas Genome Editing Systems: Tools of Discovery." *Acta Naturae* 6.3 (2014): 19–40. Print.
- 4 Jinek, Martin et al. "A Programmable Dual-RNA–Guided DNA Endonuclease in Adaptive Bacterial Immunity." *Science* 337.6096 (2012): 816–821. *science.sciencemag.org*. Web.
- 5 Cong, Le et al. "Multiplex Genome Engineering Using CRISPR/Cas Systems." *Science* 339.6121 (2013): 819–823. *science.sciencemag.org*. Web.
- 6 Barrangou, Rodolphe, and Jennifer A. Doudna. "Applications of CRISPR Technologies in Research and beyond." *Nature Biotechnology* 34.9 (2016): 933–941. *www.nature.com*. Web. June 2017.
- 7 Kim, Hyongbum, and Jin-Soo Kim. "A Guide to Genome Engineering with Programmable Nucleases." *Nature Reviews Genetics* 15.5 (2014): 321–334. www.nature.com. Web.
- 8 Mehta, Nikita. "How Genes Are Edited Using CRISPR-Cas9." http://www.livemint.com/. N.p., 2016. Web. 3 Aug. 2017.
- 9 Baltimore, David et al. "A Prudent Path Forward for Genomic Engineering and Germline Gene Modification." Science 348.6230 (2015): 36–38. science.sciencemag.org. Web. 12 June 2017
- Regalado, Antonio. "Industry Body Calls for Gene-Editing Moratorium." *MIT Technology Review*. N.p., 2015. Web. 14 June 2017.
- Begley, Sharon. "First CRISPR Trial in Humans Is Reported to Start Next Month." STAT. N.p., 2016. Web. 19 June 2017.
- 12 Heidari, Raheleh, David Martin Shaw, and Bernice Simone Elger. "CRISPR and the Rebirth of Synthetic Biology." *Science and Engineering Ethics* 23.2 (2017): 351–363. Web.
- Begley, Sharon. "Federal Panel Approves First Use of CRISPR in Humans." STAT. N.p., 2016. Web. 13 June 2017.
- Rana, Preetika. "China Pushes Ahead with Human Gene-Editing Trials." Wall Street Journal N.p., 2017. www.wsj.com. Web. 13 June 2017.

- 15 Le Page, Michael. "Boom in Human Gene Editing as 20 CRISPR Trials Gear up." New Scientist. N.p., 2017. Web. 14 June 2017.
- Regalado, Antonio. "Engineering the Perfect Baby." *MIT Technology Review*. N.p., 2015. Web.
 13 June 2017.
- 17 Corbyn, Zoë. "Crispr: Is It a Good Idea to 'upgrade' Our DNA?" *The Guardian*. N.p., 2015. Web.19 June 2017.
- 18 Harris, John, and Marcy Darnovsky. "Pro and Con: Should Gene Editing Be Performed on Human Embryos?" *National Geographic*. N.p., 2016. Web. 19 June 2017.
- 19 Gyngell, Christopher, Thomas Douglas, and Julian Savulescu. "The Ethics of Germline Gene Editing." *Journal of Applied Philosophy* (2016): n/a-n/a. *Wiley Online Library*. Web.
- 20 Schaefer, Kellie A. et al. "Unexpected Mutations after CRISPR-Cas9 Editing in Vivo." Nature Methods 14.6 (2017): 547–548. www.nature.com. Web.
- 21 Le Page, Michael. "Mosaic Problem Stands in the Way of Gene Editing Embryos." New Scientist. N.p., 2017. Web. 19 June 2017.
- 22 Ma, Hong et al. "Correction of a Pathogenic Gene Mutation in Human Embryos." *Nature* advance online publication (2017): n. pag. www.nature.com. Web. 2 Aug. 2017.
- 23 Marcus, Amy Dockser. "In Gene-Editing Advance, Scientists Correct Defect in Human Embryos." Wall Street Journal 2017. www.wsj.com. Web. 3 Aug. 2017.
- 24 Reik, Wolf. "Stability and Flexibility of Epigenetic Gene Regulation in Mammalian Development." *Nature* 447.7143 (2007): 425–432. www.nature.com.ezproxy1. Web.
- 25 Cano-Rodriguez, David, and Marianne G. Rots. "Epigenetic Editing: On the Verge of Reprogramming Gene Expression at Will." *Current Genetic Medicine Reports* 4.4 (2016): 170–179. *PubMed Central*. Web.
- 26 Belluck, Pam. "In Breakthrough, Scientists Edit a Dangerous Mutation from Genes in Human Embryos." *The New York Times* 2017. www.nytimes.com. Web. 2 Aug. 2017.
- 27 Consolidated Appropriations Act, 2017, Pub. L. No. 115–31 (2017).
- 28 Pauwels, Eleonore. "Communication: Mind the Metaphor." Nature 500.7464 (2013): 523–524. www.nature.com.ezproxy1. Web.
- 29 Javadov, Sabzali, and Andrey V. Kuznetsov. "Mitochondria: The Cell Powerhouse and Nexus of Stress." Frontiers in Physiology 4 (2013): n. pag. Frontiers. Web. 14 June 2017.
- 30 Kevenaar, Josta T. et al. "Kinesin-Binding Protein Controls Microtubule Dynamics and Cargo Trafficking by Regulating Kinesin Motor Activity." *Current Biology* 26.7 (2016): 849–861. *ScienceDirect*. Web.

- 31 Baeshen, Nabih A et al. "Cell Factories for Insulin Production." *Microbial Cell Factories* 13 (2014): n. pag. *PubMed Central*. Web.
- 32 Serrano, Luis. "Synthetic Biology: Promises and Challenges." *Molecular Systems Biology* 3 (2007): 1–5. *PubMed Central*. Web.
- 33 Delgado, Ana. "Assembling Desires: Synthetic Biology and the Wish to Act at a Distant Time." *Environment and Planning D: Society and Space* 34.5 (2016): 914–934. SAGE Journals. Web.
- 34 MacDonald, I. Cody, and Tara L. Deans. "Tools and Applications in Synthetic Biology." Advanced Drug Delivery Reviews 105 (2016): 20–34. ScienceDirect. Web. Synthetic Biology: Innovative Approaches for Pharmaceutics and Drug Delivery.
- 35 Erlich, Yaniv, and Dina Zielinski. "DNA Fountain Enables a Robust and Efficient Storage Architecture." Science 355.6328 (2017): 950–954. science.sciencemag.org. Web.
- 36 Million-Weaver, Sam. "UW Engineers, Physician Work Together to Develop Advanced Cancer Therapies." UW School of Medicine and Public Health. N.p., 2016. Web. 7 July 2017.
- 37 Jordan, M. I., and T. M. Mitchell. "Machine Learning: Trends, Perspectives, and Prospects." Science 349.6245 (2015): 255–260. science.sciencemag.org. Web.
- 38 Hof, Robert D. "Deep Learning: With Massive Amounts of Computational Power, Machines Can Now Recognize Objects and Translate Speech in Real Time. Artificial Intelligence Is Finally Getting Smart." *MIT Technology Review*. N.p., 2013. Web. 15 June 2017.
- 39 LeCun, Yann, Yoshua Bengio, and Geoffrey Hinton. "Deep Learning." Nature 521.7553 (2015):
 436–444. www.nature.com. Web.
- 40 Knight, Will. "The Dark Secret at the Heart of AI." *MIT Technology Review*. N.p., 2017. Web. 15 June 2017.
- 41 Oremus, Will, and Molly Land. "In Artificial Intelligence Breakthrough, Google Computers Teach Themselves to Spot Cats on YouTube." *Slate*. N.p., 2012. Web.
- 42 Leung, Michael K. K. et al. "Deep Learning of the Tissue-Regulated Splicing Code." *Bioinformatics* 30.12 (2014): i121–i129. academic-oup-com. Web.
- 43 Sra, Suvrit, Sebastian Nowozin, and Stephen J. Wright, eds. *Optimization for Machine Learning*.
 1st edition. Cambridge, Mass: The MIT Press, 2011. Print.
- 44 Esteva, Andre et al. "Dermatologist-Level Classification of Skin Cancer with Deep Neural Networks." *Nature* 542.7639 (2017): 115–118. www.nature.com. Web.
- 45 Granter, Scott R., Andrew H. Beck, and David J. Papke. "AlphaGo, Deep Learning, and the Future of the Human Microscopist." *Archives of Pathology & Laboratory Medicine* 141.5 (2017): 619–621. archivesofpathology.org. Web.

- 46 Miotto, Riccardo et al. "Deep Patient: An Unsupervised Representation to Predict the Future of Patients from the Electronic Health Records." *Scientific Reports* 6 (2016): srep26094. www. nature.com. Web.
- 47 Mukherjee, Siddhartha. "A.I. Versus M.D." The New Yorker. N.p., 2017. Web. 15 June 2017.
- 48 Deep Genomics. "Our Technology." deepgenomics.com/tech. N.p., 2017. Web. 15 June 2017.
- 49 Hockings, Edward. "Google Could Soon Get Access to Genetic Patient Data." *Daily Mail.* N.p., 2017. Web. 6 July 2017.
- 50 Sharma, Rakesh. "Cloud Computing Companies Move into Medical Diagnosis." Investopedia. N.p., 2017. Web. 26 June 2017.
- 51 Young, Eric, and Hal Alper. "Synthetic Biology: Tools to Design, Build, and Optimize Cellular Processes." *BioMed Research International* 2010 (2010): e130781. www.hindawi.com. Web.
- 52 Castelvecchi, Davide. "Can We Open the Black Box of AI?" *Nature News* 538.7623 (2016): 20. www.nature.com. Web.
- 53 Knight, Will. "The Dark Secret at the Heart of AI." MIT Technology Review. N.p., 2017. Web. 15 June 2017.
- 54 Lowe, Derek. "Watson and Pfizer." In the Pipeline. N.p., 2016. Web. 19 June 2017.
- 55 Low, Felicia M., Peter D. Gluckman, and Mark A. Hanson. "Developmental Plasticity, Epigenetics and Human Health." *Evolutionary Biology* 39.4 (2012): 650–665. link-springer-com. Web.
- 56 Kelly, Kevin. "The Myth of a Superhuman AI." Backchannel. N.p., 2017. Web. 16 June 2017.
- 57 Begley, Sharon. "Genome Sequencing Raises Alarms While Offering Patients Few Benefits." STAT. N.p., 2017. Web. 26 June 2017.
- 58 Mullin, Emily. "DNA Testing Reveals the Chance of Bad News in Your Genes." *MIT Technology Review*. N.p., 2017. Web. 27 June 2017.
- 59 Marriott, Niamh. "SOPHiA Artificial Intelligence Empowers Liquid Biopsies to Fight Cancer." Drug Target Review. N.p., 2017. Web. 22 June 2017.
- Accenture Consulting. "Digital Health Technology Vision 2017: Technology for People." N.p., 2017. Web. 23 June 2017.
- Stockton, Nick. "Veritas Genetics Scoops Up an Al Company to Sort Out Its DNA." WIRED. N.p., 2017. Web. 7 Aug. 2017.
- 62 He, Karen Y., Dongliang Ge, and Max M. He. "Big Data Analytics for Genomic Medicine." International Journal of Molecular Sciences 18.2 (2017): n. pag. PubMed Central. Web.


- 63 National Academies of Sciences, Engineering, and Medicine. Human Genome Editing: Science, Ethics, and Governance. Washington, DC: National Academies Press, 2017. www.nap.edu. Web. 30 June 2017.
- 64 Nuffield Council on Bioethics. *Genome Editing: An Ethical Review.* London, England: Nuffield Council on Bioethics, 2016. Web. 30 June 2017.
- 65 National Academies of Sciences, Engineering, and Medicine. *Human Genome Editing: Science, Ethics, and Governance*. Washington, DC: National Academies Press, 2017. www.nap.edu. Web. 30 June 2017.
- 66 Le Page, Michael. "Injection Could Permanently Lower Cholesterol by Changing DNA." New Scientist. N.p., 2017. Web. 26 June 2017.
- 67 Maron, Dina Fine. "'Improving' Humans with Customized Genes Sparks Debate among Scientists." Scientific American. N.p., 2015. Web. 27 June 2017.
- 68 Knight, Will. "The Dark Secret at the Heart of AI." MIT Technology Review. N.p., 2017. Web. 15 June 2017.
- 69 Gyngell, Christopher, Thomas Douglas, and Julian Savulescu. "The Ethics of Germline Gene Editing." *Journal of Applied Philosophy* (2016): n/a-n/a. Wiley Online Library. Web.
- 70 "Veritas Genetics Introduces the First Whole Genome Newborn Screening Test in China." Veritas Genetics. N.p., 2017. Web. 28 June 2017.
- 71 Regalado, Antonio. "Baby Genome Sequencing Is Now for Sale in China." *MIT Technology Review*. N.p., 2017. Web. 16 June 2017.
- 72 Long, Heather. "'Designer Babies': The Ultimate Privileged Elite?" *The Guardian* 2013. *The Guardian*. Web. 27 June 2017.
- 73 Regalado, Antonio. "Engineering the Perfect Astronaut." *MIT Technology Review*. N.p., 2017. Web. 6 July 2017.
- 74 "Space Genes by Veritas Genetics." spacegenes.com. N.p., 2017. Web. 6 July 2017.
- 75 Regalado, Antonio. "Engineering the Perfect Astronaut." *MIT Technology Review*. N.p., 2017.
 Web. 6 July 2017.
- 76 Cheon, Jae Yeon, Jessica Mozersky, and Robert Cook-Deegan. "Variants of Uncertain Significance in BRCA: A Harbinger of Ethical and Policy Issues to Come?" *Genome Medicine* 6.12 (2014): n. pag. *PubMed Central*. Web.
- 77 Howrigan, Daniel et al. "Guest Post: The Perils of Genetic Risk Prediction in Autism." Genomes Unzipped. N.p., 2013. Web. 17 July 2017.

- 78 Robinson, E. B. et al. "Response to 'Predicting the Diagnosis of Autism Spectrum Disorder Using Gene Pathway Analysis." *Molecular Psychiatry* 19.8 (2014): 860–861. www.nature.com. Web.
- 79 Brown, Kristen V. "Scientists Push Back Against Booming Genetic Pseudoscience Market." Gizmodo. N.p., 2017. Web. 17 July 2017.
- 80 Bohannon, John. "The Cyberscientist." *Science* 357.6346 (2017): 18–21. science.sciencemag. org. Web.
- 81 Soccer Genomics. "Soccer GenomicsTM." N.p., 2017. Web. 17 July 2017.
- 82 Regalado, Antonio. "Baby Genome Sequencing Is Now for Sale in China." *MIT Technology Review*. N.p., 2017. Web. 16 June 2017.
- 83 Ma, Hong et al. "Correction of a Pathogenic Gene Mutation in Human Embryos." *Nature* advance online publication (2017): n. pag. www.nature.com. Web. 2 Aug. 2017.
- 84 "Gene Editing Used to Repair Inherited Mutation in Embryos." GenomeWeb. N.p., 2017. Web. 3 Aug. 2017.
- 85 Begley, Sharon. "U.S. Scientists Edit Genome of Human Embryo, but Cast Doubt on 'Designer Babies.'" STAT. N.p., 2017. Web. 2 Aug. 2017.
- 86 Knight, Will. "Is Artificial Intelligence Stuck in A Rut?" *MIT Technology Review*. N.p., 2017. Web.
 29 June 2017.
- 87 Blendon, Robert J., Mary T. Gorski, and John M. Benson. "The Public and the Gene-Editing Revolution." *The New England Journal of Medicine* 374.15 (2016): 1406–1411. *PubMed*. Web.
- 88 Blendon, Robert J., Mary T. Gorski, and John M. Benson. "The Public and the Gene-Editing Revolution." *The New England Journal of Medicine* 374.15 (2016): 1406–1411. *PubMed*. Web.
- 89 Sanders, Stephen J. "Family Groups Play Key Role in Advancing Autism Research." *Spectrum* | *Autism Research News*. N.p., 2017. Web. 6 July 2017.
- 90 "Genome Editing: What Does It Mean for Patients?" Genetic Alliance UK. N.p., 2016. Web. 30 June 2017.
- 91 Cha, Ariana Eunjung. "First Human Embryo Editing Experiment in U.S. 'corrects' Gene for Heart Condition." *Washington Post* 2017. www.washingtonpost.com. Web. 2 Aug. 2017.
- 92 Cyranoski, David. "China's Bid to Be a DNA Superpower." *Nature News* 534.7608 (2016): 462. www.nature.com. Web.
- 93 "Analysis of Output." GenomeWeb. N.p., 2017. Web. 26 June 2017.
- 94 Rana, Preetika. "Your Cancer Drugs May Soon Be Discovered in China." Wall Street Journal. N.p., 2017. www.wsj.com. Web. 26 June 2017.

- 95 Gronvall, Gigi Kwik. "US Competitiveness in Synthetic Biology." *Health Security* 13.6 (2015):
 378–389. *PubMed Central*. Web.
- 96 Cyranoski, David, and Sara Reardon. "Chinese Scientists Genetically Modify Human Embryos." Nature News (2015): n. pag. www.nature.com. Web. 30 June 2017.
- 97 Le Page, Michael. "Second CRISPR Human Embryo Study Shows There Is a Long Way to Go." New Scientist. N.p., 2016. Web. 30 June 2017.
- 98 Tang, Lichun et al. "CRISPR/Cas9-Mediated Gene Editing in Human Zygotes Using Cas9 Protein." *Molecular genetics and genomics: MGG* 292.3 (2017): 525–533. *PubMed*. Web.
- 99 "CAR T-Cell Therapy for Multiple Myeloma." National Cancer Institute. N.p., 2017. Web. 29 June 2017.
- 100 Callaway, Ewen. "Gene-Editing Research in Human Embryos Gains Momentum." *Nature News* 532.7599 (2016): 289. www.nature.com. Web.
- 101 Ledford, Heidi. "CRISPR Fixes Disease Gene in Viable Human Embryos." Nature News 548.7665 (2017): 13. www.nature.com. Web.
- 102 Jiang, Lijing, and Hallam Stevens. "Chinese Biotech versus International Ethics? Accounting for the China–America CRISPR Ethical Divide." *BioSocieties* 10.4 (2015): 483–488. Print.
- 103 Sipp, Douglas, and Duanqing Pei. "Bioethics in China: No Wild East." Nature News 534.7608 (2016): 465. www.nature.com. Web.
- 104 Peng, Yaojin. "The Morality and Ethics Governing CRISPR-Cas9 Patents in China." *Nature Biotechnology* 34.6 (2016): 616–618. www.nature.com Web.
- 105 Stewart, Phil. "U.S. Weighs Restricting Chinese Investment in Artificial Intelligence." *Reuters*. N.p., 2017. Web. 29 June 2017.
- 106 Metz, Cade. "Google Is Already Late to China's Al Revolution." WIRED. N.p., 2017. Web. 29 June 2017.
- 107 Condliffe, Jamie. "The U.S. No Longer Has One of the Top Three Fastest Supercomputers." MIT Technology Review. N.p., 2017. Web. 26 June 2017.
- 108 Cyranoski, David. "Chinese Al Company Plans to Mine Health Data Faster than Rivals." *Nature News* 541.7636 (2017): 141. www.nature.com. Web.
- 109 Chinese Academy of Sciences. Science & Technology in China: A Roadmap to 2050. Ed. Yongxiang Lu. Beijing, China: Science Press Beijing, 2010. www.springer.com. Web. 26 June 2017.
- 110 Regalado, Antonio. "Baby Genome Sequencing Is Now for Sale in China." *MIT Technology Review*. N.p., 2017. Web. 16 June 2017.

- 111 Brown, Kristen V. "The Next Pseudoscience Health Craze Is All About Genetics." *Gizmodo*. N.p., 2017. Web. 11 July 2017.
- 112 Sniekers, Suzanne et al. "Genome-Wide Association Meta-Analysis of 78,308 Individuals Identifies New Loci and Genes Influencing Human Intelligence." *Nature Genetics* advance online publication (2017): 1–6. www.nature.com. Web.
- 113 Warrier, V. et al. "Genome-Wide Meta-Analysis of Cognitive Empathy: Heritability, and Correlates with Sex, Neuropsychiatric Conditions and Cognition." *Molecular Psychiatry* (2017): n. pag. www.nature.com. Web. 22 June 2017.
- 114 Smith, Richard, Melisa Martínez Álvarez, and Rupa Chanda. "Medical Tourism: A Review of the Literature and Analysis of a Role for Bi-Lateral Trade." *Health Policy* 103.2–3 (2011): 276–282. *ScienceDirect*. Web.
- 115 Herbert, M., and D. Turnbull. "Mitochondrial Donation Clearing the Final Regulatory Hurdle in the United Kingdom." N Engl J Med 376.2 (2017): 171–173. Web.
- 116 Hamzelou, Jessica. "Exclusive: World's First Baby Born with New '3 Parent' Technique." New Scientist. N.p., 2016. Web. 4 July 2017.
- 117 Reardon, Sara. "Reports of 'three-Parent Babies' Multiply." *Nature News* (2016): n. pag. www. nature.com. Web. 6 July 2017.
- 118 Mullin, Emily. "Gene Editing Study in Human Embryos Points toward Clinical Trials." MIT Technology Review. N.p., 2017. Web. 2 Aug. 2017.
- 119 Fogleman, Sarah et al. "CRISPR/Cas9 and Mitochondrial Gene Replacement Therapy: Promising Techniques and Ethical Considerations." *American Journal of Stem Cells* 5.2 (2016): 39–52. Print.
- 120 Crooks, Valorie A. et al. "What Is Known about the Patient's Experience of Medical Tourism? A Scoping Review." *BMC Health Services Research* 10 (2010): 266. *BioMed Central*. Web.
- 121 Charo, R. Alta. "On the Road (to a Cure?) Stem-Cell Tourism and Lessons for Gene Editing." *New England Journal of Medicine* 374.10 (2016): 901–903. *Taylor and Francis+NEJM*. Web.
- 122 Terry, Nicholas P. "Under-Regulated Health Care Phenomena in a Flat World: Medical Tourism and Outsourcing Symposium: The Politics of Health Law." Western New England Law Review 29 (2006): 421–472. Print.
- 123 Marr, Bernard. "First FDA Approval for Clinical Cloud-Based Deep Learning In Healthcare." Forbes. N.p., 2017. Web. 22 June 2017.
- 124 Feuerstein, Adam, and Damian Garde. "Novartis CAR-T Cancer Therapy Wins Expert Support for FDA Approval." *STAT.* N.p., 2017. Web. 17 July 2017.

- 125 "Novartis CAR-T Cell Therapy CTL019 Unanimously (10-0) Recommended for Approval by FDA Advisory Committee to Treat Pediatric, Young Adult R/R B-Cell ALL." *Novartis.* N.p., 2017. Web. 18 July 2017.
- 126 Food and Drug Administration. "Cellular & Gene Therapy Products." WebContent. N.p., 2017. Web. 18 July 2017.
- 127 Grant, Evita V. "FDA Regulation of Clinical Applications of CRISPR-CAS Gene-Editing Technology." Food and Drug Law Journal 71 (2016): 608. Print.
- 128 Brennan, Zachary. "Human Gene Editing, CRISPR and FDA: How Will They Mix? | RAPS." *Regulatory Affairs Professionals Society*. N.p., 2015. Web. 18 July 2017.
- 129 Hsu, Jeremy. "FDA Assembles Team to Oversee Al Revolution in Health." *IEEE Spectrum: Technology, Engineering, and Science News*. N.p., 2017. Web. 18 July 2017.
- 130 Brouillette, Monique. "Deep Learning Is a Black Box, but Health Care Won't Mind." MIT Technology Review. N.p., 2017. Web. 19 June 2017.
- 131 Javitt, Gail H. "In Search of a Coherent Framework: Options for FDA Oversight of Genetic Tests." Food and Drug Law Journal 62 (2007): 617–652. Print.
- 132 Food and Drug Administration. "MDUFA Performance Goals and Procedures, Fiscal Years 2018 Through 2022." WebContent. N.p., 2016. Web. 18 July 2017.
- 133 Mezher, Michael. "FDA Releases Guidance on Software as a Medical Device for Consultation." Regulatory Affairs Professionals Society. N.p., 2016. Web. 18 July 2017.
- 134 Office of Public Health Genomics, Centers for Disease Control and Prevention. "Public Health Genomics." N.p., 2017. Web. 17 July 2017.
- 135 National Academies of Sciences, Engineering, and Medicine. Human Genome Editing: Science, Ethics, and Governance. Washington, DC: National Academies Press, 2017. www.nap. edu. Web. 30 June 2017.
- 136 Federal Trade Commission. "Direct-to-Consumer Genetic Tests." N.p., 2014. Web. 17 July 2017.



Eleonore Pauwels is the Director of the AI Lab and Senior Program Associate with the Science and Technology Innovation Program at the Wilson Center. Pauwels is a writer and international science policy expert, who specializes in the governance of converging technologies, including artificial intelligence, genomics, digital bio-engineering, participatory health design, and citizen science.

Walter Johnson completed this work as a research assistant in the Science and Technology Innovation Program at the Wilson Center. He is currently a Masters student in Science and Technology Policy at Arizona State University (ASU 2017), and previously obtained a B.S. in Chemistry at ASU (2015).

The Wilson Center

@TheWilsonCenter
 facebook.com/WoodrowWilsonCenter
 www.wilsoncenter.org

Woodrow Wilson International Center for Scholars One Woodrow Wilson Plaza 1300 Pennsylvania Avenue NW Washington, DC 20004-3027

